Timescales of transformational climate change adaptation in sub-Saharan African agriculture

Ulrike Rippke^{1,2†}, Julian Ramirez-Villegas^{1,3,4}*[†], Andy Jarvis^{1,4}, Sonja J. Vermeulen^{4,5}, Louis Parker¹, Flora Mer¹, Bernd Diekkrüger², Andrew J. Challinor^{3,4} and Mark Howden^{6,7}

is projected to constitute a significant Climate change threat to food security if no adaptation actions are taken^{1,2}. Transformation of agricultural systems, for example switching crop types or moving out of agriculture, is projected to be necessary in some cases³⁻⁵. However, little attention has been paid to the timing of these transformations. Here, we develop a temporal uncertainty framework using the CMIP5 ensemble to assess when and where cultivation of key crops in sub-Saharan Africa becomes unviable. We report potential transformational changes for all major crops during the twenty-first century, as climates shift and areas become unsuitable. For most crops, however, transformation is limited to small pockets (<15% of area), and only for beans, maize and banana is transformation more widespread (\sim 30% area for maize and banana, 60% for beans). We envisage three overlapping adaptation phases to enable projected transformational changes: an incremental adaptation phase focused on improvements to crops and management, a preparatory phase that establishes appropriate policies and enabling environments, and a transformational adaptation phase in which farmers substitute crops, explore alternative livelihoods strategies, or relocate. To best align policies with production triggers for no-regret actions, monitoring capacities to track farming systems as well as climate are needed.

Agricultural activities are the main means to reduce poverty and improve food security among 850 million undernourished people². Numerous studies have shown that climate change can be a significant threat to food availability and stability by reducing agricultural productivity and increasing inter-annual variations in yields^{1,2,6}. Adaptation will be required if food production is to be increased in both quantity and stability to meet food security needs during the twenty-first century. A recent global meta-analysis¹ reported that decreases of about 5% in crop productivity are expected for every degree of warming above historical levels, and that adapted crops yield roughly 7% greater than non-adapted crops. Yield gains from adaptation through crop management and varietal substitution, however, are highest with moderate or low (<+3 °C) levels of warming^{1,6}, suggesting that more profound systemic and/or transformational changes may be required when and where higher levels of warming occur⁵.

Transformational adaptation is defined by the IPCC (ref. 7) as a response to the effects of climate change that 'changes the

fundamental attributes of a system' (see Supplementary Text 1 for definitions). Transformational change implies shifts in locations for production of specific crops and livestock, or shifting to farming systems new to a region or resource system^{3,5}. Here, we consider one type of transformation: switching of staple crop type grown over a large geographic area of 0.3 Mha (the grid cell size of our analysis) or more. We analyse when and where major cropping systems transformations are likely to occur for important crops in sub-Saharan Africa, and identify key research and policy priorities to address these changes as well as the timescales at which they should be put in place.

We use a crop suitability modelling approach together with CMIP5 climate model data for RCPs6.0 and 8.5 to simulate historical and future crop suitability for nine major crops in Africa that constitute 50% of African agricultural production quantity (45% of value) and 60% of the region's produced protein supply⁸ (see Methods). The timing and character of major changes is shown in terms of three stages using the frequency of crossing a viability threshold (see Methods) and following a previous framework of adaptation across timescales (see refs 5,9 and Supplementary Text 1): incremental (that is, coping), systemic, and transformational adaptation (Table 1). We postulate a preparatory phase where threshold-crossing frequency is relatively high (5 years out of 20 are unviable) preceding a transformational changes and their associated preparatory phase.

Transformational changes are likely for all crops under RCP8.5 during the twenty-first century, although with large variations in extent and location of affected areas across crops (Fig. 1 and Supplementary Fig. 1). Later threshold-crossing times and smaller affected areas for RCP6.0 suggest benefits from more aggressive mitigation (Supplementary Fig. 2). For six out of the nine crops, the vast majority of the present suitable area was projected to stay suitable. For beans, maize and banana, transformations were found likely in large portions of their present suitable areas (>30% for maize and banana, 60% for beans). In general, there was a trend for all crops to undergo transformational change along the Sahel belt before the 2050s, with maize being the most affected crop (Fig. 1). Similar frontier movements were seen in the south west (Namibia, Angola) and the south east (Botswana, Zimbabwe and Mozambique). Particularly notable is the widespread transformation projected in bean areas in East Africa, especially in

¹International Center for Tropical Agriculture, Km 17 Recta Cali-Palmira, Cali 763537, Colombia. ²Department of Geography, University of Bonn, 53115 Bonn, Germany. ³Institute for Climate and Atmospheric Science, School of Earth and Environment, University of Leeds, Leeds LS2 9JT, UK. ⁴CGIAR Research Program on Climate Change, Agriculture and Food Security (CCAFS), Km 17 recta Cali-Palmira, Cali 763537, Colombia. ⁵Department of Plant and Environmental Sciences, University of Copenhagen, Rolighedsvej 21, DK-1958 Frederiskberg C, Denmark. ⁶CSIRO Agriculture, GPO Box 1700, Canberra, Australian Capital Territory 2601, Australia. ⁷Climate Change Institute, Australian National University, Canberra, Australian Capital Territory 2600, Australia. [†]These authors contributed equally to this work. *e-mail: j.r.villegas@cgiar.org, J.Ramirez-Villegas@leeds.ac.uk

LETTERS

Table 1 | Definition of adaptation across timescales and its relationship with viability threshold crossing.

Adaptation type	Biophysical behaviour at time of crossing*
Coping phase	Crossing frequency is low ($Y_{BT} \le 5$) in all periods
Systemic adaptation	Crossing frequency is intermediate ($Y_{BT} \ge 5$), but no transformation is projected later in the century ($Y_{BT} < 10$)
Preparatory phase	Crossing frequency is intermediate ($Y_{BT} \ge 5$) and transformation occurs at some point afterwards
Transformational change	Crossing frequency is high ($Y_{BT} \ge 10$)

 $*Y_{BT}$ refers to the number of years (over a 20-year period) in which crop suitability is below the viability threshold.

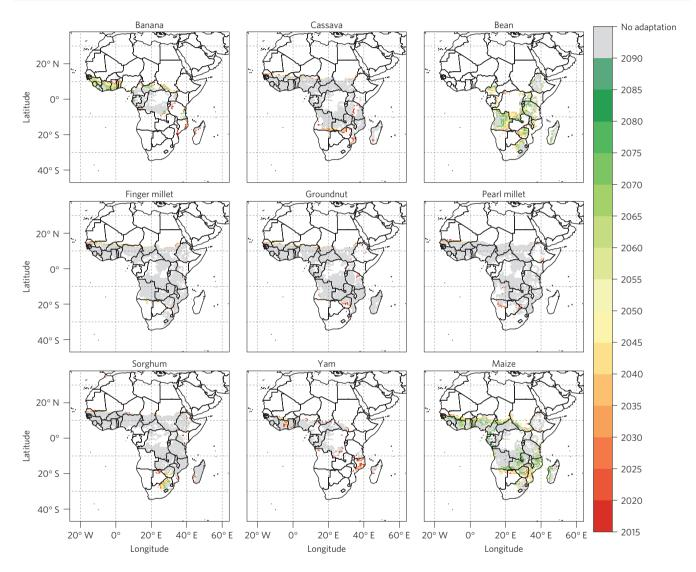


Figure 1 | **Timing of transformational adaptation.** Mean time at which transformational adaptation is projected to occur for all staple crops analysed in this study for RCP8.5. Grey areas indicate areas where suitability of each crop is still above the respective viability threshold in more than 50% of years in a 20-year period, that is, where transformational adaptation is not needed during the twenty-first century.

Uganda and Tanzania, occurring mostly after the 2050s (Fig. 1). In most of the areas projected to undergo transformational change during the twenty-first century, preparatory phases occur very early or should already be in place (Supplementary Fig. 3).

Proportions of area projected to need transformational adaptation across the twenty-first century indicate significant divergence in crop responses to future climate scenarios (Fig. 2) as well as in the biophysical driver of transformational change (Supplementary Table 1). Common beans were projected to be the most impacted crop for both scenarios, with 60% of the area crossing the transformational threshold by the end of the century under RCP8.5 (RCP6.0 reaches 30% by the same period) (Fig. 2c,f). This represents 1.85 Mha (0.88 Mha for RCP6.0) of current bean cropping systems across sub-Saharan Africa, where at present 41.4% (18.8% for RCP6.0) of total sub-Saharan African bean production occurs. The largest contiguous areas of change will be nearly 350 Mha crossing in Angola and DRC (beans, RCP8.5). The extent of transformation was also large for maize, with about 35% of the area transformed under RCP8.5 by the end of the century. Transformational change was also significant for banana (both RCPs), with transformed areas between 15 and 30% by the 2090s (Fig. 2b,e). Root crops (yams, cassava) and drought-resistant

ETTERS

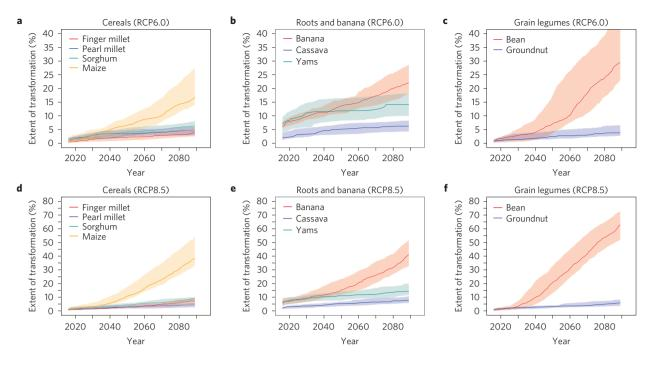


Figure 2 | Extent of transformational adaptation. a-f, Cumulative percentage of suitable area in sub-Saharan Africa projected to require transformational change for RCP6.0 (a-c) and RCP8.5 (d-f) during the twenty-first century for cereals (a,d), roots and banana (b,e), and grain legumes (c,f). Lines represent the mean and shading corresponds to the interquartile range.

cereals (millets, sorghum) underwent the least simulated change, with less than 15% of the present suitable area transformed by the 2090s. Analyses of percentage area transformed in major producing countries for each crop indicated geographically specific investment priorities to enable adaptation, with important temporal nonlinearities (Supplementary Figs 4 and 5). In the case of beans, Uganda and Tanzania both require transformation for about 10% of their suitable areas by the 2050s, whereas by the 2090s this increases to more than 30% (median RCP8.5, Supplementary Fig. 5b). Similarly, projected maize transformations represent 5% of Nigeria's current production by the 2050s and 25% by 2100 (median RCP8.5, Supplementary Fig. 5f).

For the regions projected to require transformation, two options exist: an alternative cropping system (including crops not analysed here) or, where no viable alternative exists, transformation out of crop-based livelihoods⁴. For maize under RCP8.5 (Fig. 3; see Supplementary Fig. 6 for other crops), 58.9%, on average, of maize area remains suitable throughout this century, and 40.6% of areas require transformation and have suitable substitution crops. The most viable substitution crops, not only for maize but also for other crops, were primarily millets and sorghum, owing to their drought and heat stress tolerance¹⁰ (Supplementary Fig. 6). However, 0.5% of maize areas have no viable crop substitution option (dark grey areas in Fig. 3a), which, given the broad range of crops analysed here, we argue would highly likely need to move out of crop-based agriculture. These areas total 0.8 Mha and were located in the dry zones of South Africa. Currently, 2.7 million tons of maize are produced in these affected regions.

The projected changes in crop suitability and resulting transformational adaptation suggest particular attention has to be paid to adaptation in banana-, maize- and bean-based cropping systems. Maize and beans are a critical part of livelihoods in large parts of East Africa¹¹. Our results indicate that farmers in the maize-mixed farming system might, in the long run, shift to more drought-tolerant cereals such as millet and sorghum, which we identify as viable substitutes in many locations, although these may experience yield reductions (Supplementary Table 2). Furthermore,

in some areas in the southern Sahel and in dry parts of Southern and Eastern Africa even these drought-resilient crops might become increasingly marginal (Supplementary Fig. 6). For these areas, a more drastic transformation to livestock might be necessary, because cropping might not be a viable livelihood strategy in the long run (see ref. 4).

Food security of farmers and consumers will depend on how transformational change in staple crops is managed. Governments will need to prepare for possible large losses in national production potentials, and production areas, of up to 15% by 2050 and over 30% by 2100. We propose a framework for developing and implementing transformational changes in African cropping systems. We envisage three overlapping phases of adaptation needed to support transformational change in areas where one or all crops become unsuitable: an incremental adaptation phase that focuses on improvements to existing crops and management practices, a preparatory phase that establishes enabling environments at multiple levels to support transformational change, and a transformation phase in which farmers substitute crops or explore alternative livelihoods strategies. Changes between different states of the crop systems analysed here can be seen as continuous transitions in a cyclical framework¹², with different information and policy support needs13.

Actions in the incremental adaptation phase include modifications to crops and to management practices, including irrigation to prolong suitability in areas of decline. A key opportunity is crop improvement for traits such as increased heat or drought tolerance^{14,15}. If successful, crop improvement and improved agronomy (for example, for yield gap closure¹⁶) will delay transformations, maintaining cropping systems beyond the initial time threshold we project, and in exceptional cases avoid transformation. Crop improvement requires lead times of 15 years or more; hence, investment should be prioritized immediately, well ahead of projected transformation thresholds 20–50 years from now¹⁷. In addition to crop improvement, changes in farm management practices, such as cropping calendars and water and nutrient regimes, and enhanced support, such as

LETTERS

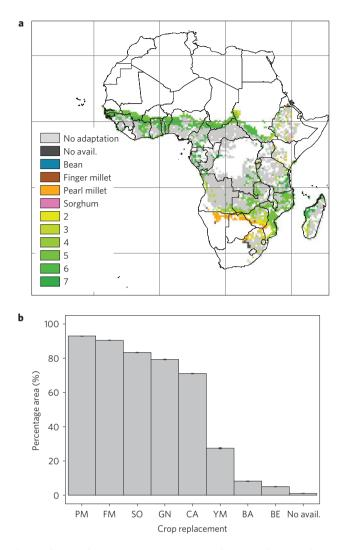


Figure 3 | **Best substitute crops at mean time of crossing for maize for RCP8.5.** A substitute is defined in a given pixel as a crop that by 2100 does not require transformation. **a**, Map of best substitutes. Green areas indicate that two crops or more can be potential substitutes on a continuous scale. Dark grey areas indicate that no substitution is possible, whereas light grey areas indicate no substitution is needed. **b**, Percentage area (from total area requiring transformation) that can be adapted through substitution. Note that overlaps occur (green areas in panel **a**) and hence the sum of individual crops is not 100%. Crop names as follows: PM (pearl millet), FM (finger millet), SO (sorghum), GN (groundnut), CA (cassava), YM (yam), BA (banana), and BE (bean). 'No avail' refers to the percentage area for which no substitutes are available. Error bars in **b** extend one standard deviation across the GCM ensemble.

agro-climatic advisory services, can prolong the incremental adaptation phase⁶. The interacting nature of crop management, breeding and transformational adaptation strategies is a topic that merits future research, particularly given progress in national-level adaptation planning¹⁸.

For this analysis, a preparatory phase is triggered when 5 years out of 20 are unviable, and generally occurs up to 15–20 years ahead of the transformational phase (Supplementary Fig. 3). From a policy and planning perspective, the preparatory phase could signal a likely transformational change of a key crop across large geographic areas. At the national level this may entail re-assessment of major agricultural development and food security policies, including research, development and extension. A shift away from an established staple crop may also require

NATURE CLIMATE CHANGE DOI: 10.1038/NCLIMATE2947

transitions in food storage, transport, processing, trade or dietary patterns. Transformation of staple crop systems is, however, hardly unprecedented (see Supplementary Text 2). It is only one century since the transition from small grains (millets and sorghum) to maize as Africa's dominant crop¹⁹. Moreover, evidence suggests that prevailing preferences for maize are not immutable, with both farmers and government officials in Kenya preferring rediversification to small grains over, for example, improved maize varieties²⁰. Furthermore, in some countries, farmers are already undertaking transformational climate adaptation even at the early stages of climate change^{5,12,21}.

What kinds of public policy actions enable transformational shifts of cropping systems among large numbers of farmers? Largescale empirical evidence on barriers to adaptation emphasizes the importance of tailored extension, information and financial services^{13,22}. Shifts in staple crops will require transformation not only among farming communities but also along value chains and among consumers; a preparatory phase could usefully provide incentives for development of new processing and storage facilities, food and nutrition standards, consumer education and recipes, government procurement strategies, and piloting of markets for by-products. Although policy options are myriad (for example, refs 13,22-25), the key to the preparatory phase will be to create a flexible enabling environment for self-directed change among farmers, consumers and value chain participants in response to climatic changes, situated within the wider context of rapid demographic and economic change^{3,5,9}.

This analysis, like many others, operates in a context of high uncertainty9. Our estimates of transformational adaptation are based on simulations of a single crop suitability model and are probably conservative owing to projected changes in climate extremes, pests and diseases, soil, trade and socio-economic constraints not considered here, and the fact that threshold exceedance may happen after 2100. Despite these limitations, many studies support our findings of decline in agricultural potential in sub-Saharan Africa under climate change as well as on the mechanisms for such decline^{1,4,11,26-28}. Furthermore, policies and strategies are fairly easy to identify, but they must be applied when the appropriate triggers for action occur, taking into account risks, costs and benefits. This study contributes new insights to the possible timings of such actions. Such changes heighten the need for monitoring capacities to track farming systems as well as climate, to provide policymakers with early signals of when shifts in crop suitability are likely to occur, and thus trigger a proactive preparatory phase to facilitate the required food system transformation.

Methods

Methods and any associated references are available in the online version of the paper.

Received 2 July 2015; accepted 27 January 2016; published online 7 March 2016

References

- Challinor, A. J. et al. A meta-analysis of crop yield under climate change and adaptation. Nature Clim. Change 4, 287–291 (2014).
- Wheeler, T. & von Braun, J. Climate change impacts on global food security. Science 341, 508–513 (2013).
- Kates, R. W., Travis, W. R. & Wilbanks, T. J. Transformational adaptation when incremental adaptations to climate change are insufficient. *Proc. Natl Acad. Sci.* USA 109, 7156–7161 (2012).
- Jones, P. G. & Thornton, P. K. Croppers to livestock keepers: livelihood transitions to 2050 in Africa due to climate change. *Environ. Sci. Policy* 12, 427–437 (2009).
- Rickards, L. & Howden, S. M. Transformational adaptation: agriculture and climate change. Crop Pasture Sci. 63, 240–250 (2012).

Porter, J. R. et al. in Climate Change 2014: Impacts, Adaptation and Vulnerability (eds Barros, V. R. et al.) Ch. 7, 485–533 (IPCC, Cambridge Univ. Press, 2014).

- IPCC Climate Change 2014: Impacts, Adaptation, and Vulnerability (eds Barros, V. R. et al.) (Cambridge Univ. Press, 2014).
- 8. FAO FAOSTAT (2013); http://faostat.fao.org
- 9. Vermeulen, S. J. *et al.* Addressing uncertainty in adaptation planning for agriculture. *Proc. Natl Acad. Sci. USA* **110**, 8357–8362 (2013).
- Mohamed, H. A., Clark, J. A. & Ong, C. K. Genotypic differences in the temperature responses of tropical crops. J. Exp. Bot. 39, 1121–1128 (1988).
- Thornton, P. K., Jones, P. G., Alagarswamy, G. & Andresen, J. Spatial variation of crop yield response to climate change in East Africa. *Glob. Environ. Change* 19, 54–65 (2009).
- 12. Park, S. E. *et al*. Informing adaptation responses to climate change through theories of transformation. *Glob. Environ. Change* **22**, 115–126 (2012).
- Dowd, A.-M. et al. The role of networks in transforming Australian agriculture. Nature Clim. Change 4, 558–563 (2014).
- 14. Araújo, S. S. *et al.* Abiotic stress responses in legumes? Strategies used to cope with environmental challenges. *Crit. Rev. Plant Sci.* **34**, 237–280 (2015).
- Beyene, Y. *et al*. Genetic gains in grain yield through genomic selection in eight bi-parental maize populations under drought stress. *Crop Sci.* 55, 154–163 (2015).
- Tittonell, P. & Giller, K. E. When yield gaps are poverty traps: the paradigm of ecological intensification in African smallholder agriculture. *F. Crop. Res.* 143, 76–90 (2013).
- Chapman, S. C., Chakraborty, S., Dreccer, M. F. & Howden, S. M. Plant adaptation to climate change—opportunities and priorities in breeding. *Crop Pasture Sci.* 63, 251–268 (2012).
- Lesnikowski, A., Ford, J., Biesbroek, R., Berrang-Ford, L. & Heymann, S. J. National-level progress on adaptation. *Nature Clim. Change* http://dx.doi.org/10.1038/nclimate2863 (2015).
- 19. Byerlee, D. & Heisey, P. W. Africa's Emerging Maize Revolution 9–22 (Lynne Rienner, 1997).
- Ely, A., Van Zwanenberg, P. & Stirling, A. Broadening out and opening up technology assessment: approaches to enhance international development, co-ordination and democratisation. *Res. Policy* 43, 505–518 (2014).
- 21. Mapfumo, P. *et al.* Pathways to transformational change in the face of climate impacts: an analytical framework. *Clim. Dev.* 1–13 (2015).
- Hassan, R. M. Implications of climate change for agricultural sector performance in Africa: policy challenges and research agenda. *J. Afr. Econ.* 19, ii77–ii105 (2010).
- Cock, J. *et al.* Crop management based on field observations: case studies in sugarcane and coffee. *Agric. Syst.* **104**, 755–769 (2011).
- Eakin, H. C., Lemos, M. C. & Nelson, D. R. Differentiating capacities as a means to sustainable climate change adaptation. *Glob. Environ. Change* 27, 1–8 (2014).

- 25. Shackleton, S., Ziervogel, G., Sallu, S., Gill, T. & Tschakert, P. Why is socially-just climate change adaptation in sub-Saharan Africa so challenging? A review of barriers identified from empirical cases. *Wiley Interdiscip. Rev. Clim. Change* 6, 321–344 (2015).
- Knox, J., Hess, T., Daccache, A. & Wheeler, T. Climate change impacts on crop productivity in Africa and South Asia. *Environ. Res. Lett.* 7, 034032 (2012).
- Lobell, D. B., Banziger, M., Magorokosho, C. & Vivek, B. Nonlinear heat effects on African maize as evidenced by historical yield trials. *Nature Clim. Change* 1, 42–45 (2011).
- Liu, J. et al. A spatially explicit assessment of current and future hotspots of hunger in sub-Saharan Africa in the context of global change. *Glob. Planet. Change* 64, 222–235 (2008).

Acknowledgements

This study was funded by the CGIAR Research Program on Climate Change, Agriculture and Food Security (CCAFS) and by a Young Scientist Innovation Grant from the International Center for Tropical Agriculture (CIAT) awarded to J.R.-V. We thank the crop experts listed in Supplementary Table 3 who kindly provided their feedback on both parameter values and suitability simulations. We thank K. Sonder from the International Maize and Wheat Improvement Center (CIMMYT) for sharing an updated mega-environment data set with us and for providing critical feedback on maize parameterizations. U.R. thanks E. Jones from CIAT for help on scripting some of the analyses. Authors thank C. Navarro and J. Tarapues from CIAT for support with the CMIP5 data, L. P. Moreno (CIAT) for her work on improving the EcoCrop model, and A. K. Koehler, S. Jennings and S. Whitfield from the University of Leeds for insightful comments. We acknowledge the World Climate Research Programme's Working Group on Coupled Modeling, which is responsible for CMIP, and we thank the climate modelling groups for producing and making available their model output (models listed in Supplementary Table 5). For CMIP, the US Department of Energy's Program for Climate Model Diagnosis and Intercomparison provides coordinating support and led development of software infrastructure in partnership with the Global Organization for Earth System Science Portals. We thank numerous anonymous reviewers for their insightful feedback.

Author contributions

J.R.-V. and A.J. conceived the study. U.R., J.R.-V. and A.J. designed the research. U.R. and J.R.-V. performed the analyses and analysed the results. F.M. and L.P. parameterized some of the crops used in the model. U.R., J.R.-V., A.J. and S.J.V. interpreted the results. U.R., J.R.-V., A.J. and S.J.V. wrote the manuscript. All authors discussed results and commented on the manuscript.

Additional information

Supplementary information is available in the online version of the paper. Reprints and permissions information is available online at www.nature.com/reprints. Correspondence and requests for materials should be addressed to J.R.-V.

Competing financial interests

The authors declare no competing financial interests.

LETTERS

NATURE CLIMATE CHANGE DOI: 10.1038/NCLIMATE2947

Methods

The EcoCrop model²⁹ was used for producing spatially explicit suitability simulations of nine major staple crops in sub-Saharan Africa. EcoCrop has been used to assess the impacts of climate change on a variety of crops, including sorghum, cassava, common beans, potatoes and groundnut (see refs 9,30, and references therein). We choose EcoCrop over more complex process-based, mostly because process-based modelling capabilities for crops such as banana, yams and finger millets are limited. Moreover, recent research has shown that current process-based cassava models do not simulate well the spill-over mechanism that is typical of cassava root carbohydrate storage³¹. Furthermore, comprehensive evaluations of process-based models across many environments in sub-Saharan Africa are generally lacking. In addition to this, the scale and extent at which we conduct our modelling would necessarily bring a number of additional limitations into play, most notably the difficulty to constrain model parameters and initial conditions in data scarce regions^{32,33}. Finally, previous studies have reported substantial agreement between climate change impacts projections from EcoCrop and those of other models^{9,29}. As a robustness check, we compare our results with those of previous studies (see Supplementary Table 2).

Crops included in the analyses were maize, common beans, finger millet, pearl millet, cassava, banana, groundnut, sorghum and yam, which together contribute to 50% of total production quantity (45% of value) and 60% of produced protein supply in the region. Rice (1.95% of production, 11.2% of protein supply) and wheat (no significant production, 11.9% protein supply) were excluded from the analyses because both crops are largely imported and, furthermore, rice is mainly cultivated in irrigated paddies that cannot be modelled with the EcoCrop model.

EcoCrop parameter sets were derived from previous studies for beans, cassava, banana and sorghum (Supplementary Table 3). For finger millet, pearl millet, groundnut and yam, crop presence data were gathered from the Genesys portal (http://www.genesys-pgr.org), the Global Biodiversity Information Facility (GBIF, available at http://www.gbif.org), and existing literature (Supplementary Table 3). Potential parameter sets were then derived following ref. 29, whereby a set of ecological parameters is derived based on the known distribution of the crop. This implies that the model parameters take into account a wide range of genotypic variation²⁹, although without providing the detailed variety-level information that would be needed for sub-national and local-level adaptation planning. For the scale of our analysis we believe crop-level parameters provide enough detail to support our conclusions. Use of objective skill metrics (that is, root mean squared error, omission rate), and careful examination of crop suitability simulations against the MapSPAM crop distribution data set³⁴ helped ensuring consistency with observational data. For maize, the same method was followed, although it was applied separately for each of the six maize mega-environments of Africa³⁵. As a further consistency check, model parameters were carefully assessed against literature, and adjusted where necessary. Finally, suitability simulations for Africa as well as model parameters of finger millet, pearl millet, groundnut, yam and maize were sent for review to crop-specific experts (1-2 per crop) via e-mail, and parameters adjusted until suitability simulations fully agreed with expert knowledge (see Supplementary Table 3).

To analyse transformational adaptation, a crop-specific suitability threshold, below which the crop in question is considered not agriculturally viable in a particular location, was determined. Using the MapSPAM data set as a reference, the fractions of true positives (TP), true negatives (TN) and false positives (FP) were calculated. Sensitivity $[SE = TP \times (TP + TN) - 1]$ and specificity $[SP = TN \times (TN + FP) - 1]$ were calculated for all integer suitability values in the range [0, 100]. For each crop, the suitability threshold at which the maximum value of SE+SP occurred was chosen (maximum specificity and sensitivity, MSS). This threshold is hereafter named 'viability' threshold. This method was chosen because it provides a complete consideration of presences and absences in the model and the data, which is critical for establishing agronomic viability. Furthermore, the MSS has been previously identified as a well-suited method for threshold selection in the context of presence-absence analyses (see ref. 36). Further analysis showed that threshold values at maximum Cohen's Kappa did not differ significantly from those of MSS (see Supplementary Table 4). As an indication of agreement between MapSPAM and EcoCrop (although not of crop model skill) the Area Under the Receiving Operating Characteristic (ROC) curve (AUC) was also calculated.

Future climate data were downloaded from the CMIP5 data portal³⁷ for two Representative Concentration Pathways (RCPs): RCP6.0 and RCP8.5. The larger climate change signal associated with these two RCPs (refs 38,39) is a priori more likely to trigger transformational changes in cropping systems. Supplementary Table 5 presents the full list of GCMs used in this study (19 GCMs in total). CMIP5 GCM outputs were bias-corrected using the observed climatological means using CRU data and the change factor method, which is mathematically equivalent to 'nudging' the GCM output (see ref. 40). No consideration of sub-monthly variability was done because EcoCrop uses only monthly-level data²⁹.

Crop suitability simulations were carried out for the historical period (1961–1990) and for 93 years in the twenty-first century (2006–2098), for each GCM and RCP. From yearly suitability simulations, on a grid cell basis, and only for grid cells reported as cultivated for each crop, 20-year running time frames were used to determine the timing of transformational adaptation interventions as follows:

(1) Preparatory phase: when suitability is above the viability threshold in only 10–15 years out of the 20-year running period, preceding a transformation phase. (2) Transformation phase: when suitability is above the viability threshold in less than 10 years out of the 20-year running period. We assume a 50% level as a compromise between the levels of crop failure often experienced across farming systems in sub-Saharan Africa (see ref. 41). Implicitly this approach assumes that farmers are 'smart' in the sense that they make rational decisions based on the relative suitability of different crops.

Threshold-crossing approaches have been widely used in climate impacts research^{42,43}. The selected length of 20 years reflects most adequately the development of mean suitability conditions in the models (from a mean climate state), and hence reflects well progressive changes in climates. In addition, using shorter 10-year running periods as opposed to 20-year periods resulted in the same qualitative conclusions for our study. We concentrate only in present cropped areas, under the assumption that new land will not become available for a crop except if it is for the replacement of another crop⁴⁴. Identified time frames and the uncertainty associated with when each action should be taken are mapped out and analysed for each crop. Finally, for each crop and location where transformational adaptation is projected to occur, suitability of the other crops is analysed to determine a set of potential substitute crops.

References

- Ramirez-Villegas, J., Jarvis, A. & Läderach, P. Empirical approaches for assessing impacts of climate change on agriculture: the EcoCrop model and a case study with grain sorghum. *Agric. For. Meteorol.* 170, 67–78 (2013).
- Jarvis, A., Ramirez-Villegas, J., Herrera Campo, B. V. & Navarro-Racines, C. Is cassava the answer to African climate change adaptation? *Trop. Plant Biol.* 5, 9–29 (2012).
- Gabriel, L. F. et al. Simulating Cassava growth and yield under potential conditions in Southern Brazil. Agron. J. 106, 1119–1137 (2014).
- 32. Iizumi, T., Tanaka, Y., Sakurai, G., Ishigooka, Y. & Yokozawa, M. Dependency of parameter values of a crop model on the spatial scale of simulation. *J. Adv. Model. Earth Syst.* 6, 527–540 (2014).
- Ramirez-Villegas, J., Watson, J. & Challinor, A. J. Identifying traits for genotypic adaptation using crop models. J. Exp. Bot. 66, 3451–3462 (2015).
- You, L., Wood, S. & Wood-Sichra, U. Generating plausible crop distribution maps for sub-Saharan Africa using a spatially disaggregated data fusion and optimization approach. *Agric. Syst.* **99**, 126–140 (2009).
- Hodson, D. P., Martinez-Romero, E., White, J. W., Corbett, J. D. & Bänzinger, M. African Maize Research Atlas Vol. 30 (CIMMYT, 2002).
- Liu, C., White, M. & Newell, G. Selecting thresholds for the prediction of species occurrence with presence-only data. J. Biogeogr. 40, 778–789 (2013).
- Taylor, K. E., Stouffer, R. J. & Meehl, G. A. An overview of CMIP5 and the experiment design. Bull. Am. Meteorol. Soc. 93, 485–498 (2011).
- Kirtman, B. et al. in Climate Change 2013: The Physical Science Basis (eds Stocker, T. F. et al.) 953–1028 (IPCC, Cambridge Univ. Press, 2013).
- Collins, M. et al. in Climate Change 2013: The Physical Science Basis (eds Stocker, T. F. et al.) 1029–1136 (IPCC, Cambridge Univ. Press, 2013).
- Hawkins, E., Osborne, T. M., Ho, C. K. & Challinor, A. J. Calibration and bias correction of climate projections for crop modelling: an idealised case study over Europe. *Agric. For. Meteorol.* **170**, 19–31 (2013).
- 41. Hyman, G. *et al*. Strategic approaches to targeting technology generation: assessing the coincidence of poverty and drought-prone crop production. *Agric. Syst.* **98**, 50–61 (2008).
- Piontek, F. et al. Multisectoral climate impact hotspots in a warming world. Proc. Natl Acad. Sci. USA 111, 3233–3238 (2014).
- Joshi, M., Hawkins, E., Sutton, R., Lowe, J. & Frame, D. Projections of when temperature change will exceed 2 °C above pre-industrial levels. *Nature Clim. Change* 1, 407–412 (2011).
- 44. Ray, D. K., Mueller, N. D., West, P. C. & Foley, J. A. Yield trends are insufficient to double global crop production by 2050. *PLoS ONE* **8**, e66428 (2013).