

# 

**Citation:** Wang X, Xing Y (2016) Effects of Mulching and Nitrogen on Soil Nitrate-N Distribution, Leaching and Nitrogen Use Efficiency of Maize (*Zea mays L.*). PLoS ONE 11(8): e0161612. doi:10.1371/journal. pone.0161612

Editor: Pankaj Kumar Arora, MJP Rohilkhand University, INDIA

Received: May 14, 2016

Accepted: August 9, 2016

Published: August 25, 2016

**Copyright:** © 2016 Wang, Xing. This is an open access article distributed under the terms of the <u>Creative Commons Attribution License</u>, which permits unrestricted use, distribution, and reproduction in any medium, provided the original author and source are credited.

**Data Availability Statement:** All relevant data are within the paper and its Supporting Information files.

**Funding:** This research was supported by Specialized Research Fund for the Doctoral Program of Yan'an University (205040119, 205040123), Shaanxi province high-level university construction special fund projects of ecology (2012SXTC03), and Special research in Shaanxi province department of education (16JK1853).

**Competing Interests:** The authors have declared that no competing interests exist.

**RESEARCH ARTICLE** 

# Effects of Mulching and Nitrogen on Soil Nitrate-N Distribution, Leaching and Nitrogen Use Efficiency of Maize (*Zea mays L*.)

Xiukang Wang<sup>10</sup>\*, Yingying Xing<sup>1,20</sup>

1 College of Life Science, Yan'an University, Yan'an, Shaanxi, 716000, China, 2 State Key Laboratory of Soil Erosion and Dryland Farming on the Loess Plateau, Institute of Soil and Water Conservation, Chinese Academy of Sciences and Ministry of Water Resources, Yangling, Shaanxi, 712100, China

• These authors contributed equally to this work.

\* wangxiukang@126.com

# Abstract

Mulching and nitrogen are critical drivers of crop production for smallholders of the Loess Plateau in China. The purpose of this study was to investigate the effect of mulching and nitrogen fertilizer on the soil water content, soil nitrate-N content and vertical distribution in maize root-zone. The experiment was conducted over two consecutive years and used randomly assigned field plots with three replicates. The six treatments consisted of no fertilizer without plastic film (CK), plastic film mulching with no basal fertilizer and no top dressing  $(MN_0)$ , basal fertilizer with no top dressing and no mulching  $(BN_1)$ , plastic film mulching and basal fertilizer with no top dressing (MN1), basal fertilizer and top dressing with no mulching  $(BN_2)$  and plastic film mulching with basal fertilizer and top dressing  $(MN_2)$ . In the top soil layers, the soil water content was a little high in the plastic film mulching than that without mulching. The mean soil water content from 0 to 40 cm without mulching were 3.35% lower than those measured in the corresponding mulching treatments in 31 days after sowing in 2012. The mulching treatment increased the soil nitrate-N content was observed in the 0-40-cm soil layers. The results indicate that high contents of soil nitrate-N were mainly distributed at 0-20-cm at 31 days after sowing in 2012, and the soil nitrate-N concentration in the MN<sub>2</sub> treatment was 1.58 times higher than that did not receive fertilizer. The MN<sub>2</sub> treatment greatly increased the soil nitrate-N content in the upper layer of soil (0-40-cm), and the mean soil nitrate-N content was increased nearly 50 mg kg<sup>-1</sup> at 105 days after sowing compared with CK treatment in 2012. The soil nitrate-N leaching amount in MN<sub>1</sub> treatment was 28.61% and 39.14% lower than BN1 treatment, and the mulch effect attained to 42.55% and 65.27% in  $MN_2$  lower than  $BN_2$  in both years. The yield increased with an increase in the basal fertilizer, top dressing and plastic film mulching, and the grain yield increase ranged from 31.41% to 83.61% in two consecutive years. The MN<sub>1</sub> and MN<sub>2</sub> treatment is recommended because it increased the grain yield and improved the fertilizer use efficiency, compared with the no-mulching treatment.

# Introduction

Traditionally, gravel mulching was an effective strategy to increase soil temperature and moisture and, therefore, crop production; this method was recently replaced by plastic film mulching with the onset of industrial development [1]. Since the middle of the last century, the advantages of plastic film mulching have been reported that mulching has almost doubled crop production and reduced the harvest time [2–4]. Recently, with the rapid development of modern industry since the 1990s, plastic film mulching has been widely adopted for dryland agriculture in arid and semi-arid areas of China [5–7]. Studies have indicated that mulching was significantly enhanced the soil temperature and soil water content during the seedling stage, which played an important role in maintaining sufficient amounts of heat and water for maize growth [8, 9]. Mulching also has the benefit of improving soil physical conditions, including the protection of topsoil stability [10]. The research have demonstrated that the benefits of plastic mulching result from the adjustment of the soil environment caused by an increase in soil temperature and a reduction in evaporation, weed competition, soil compaction and soil erosion. These changes in the soil environment are good for crop root growth, and the stronger ability of roots, which results in increased absorption of soil water and nutrients [11].

The Loess Plateau has a typical semi-arid monsoon climate, where maize (*Zea mays L.*) is one of the most common crops [12–14]. However, low air temperatures and drought during the early crop growth stage in the spring which may result in poor crop yield. Plastic film mulching was significantly increasing the maize yield in this region [6, 15, 16], and there was two major reasons. First, plastic film mulching reduces soil evaporation by intercepting the steam that is released when water moves from deeper soil layers to the topsoil by capillarity and maintains the stability of the topsoil water content, which increases crop transpiration [17]. Second, plastic film mulching increases the soil temperature as the greenhouse effect, which may absorbs solar radiation above the mulching and reduces heat loss, improving crop production [18, 19].

Increased yield in response to plastic film mulching not only results in improved soil water content and increased soil temperature but also directly changes soil microbial environment and fertility. Maize is one of the high demands for nitrogen crops, and the nitrogen application levels significantly affect grain yield and biomass yield [20, 21]. Particularly, when the nitrogen fertilizer input in excess of the crop requirements, the soil nitrogen accumulation and leaching would happen in the soil profile [22–25]. The research also reported that overuse of chemical nitrogen fertilizers has result in reduced nitrogen use efficiency and considerable nitrogen leaching into groundwater nationwide [26]. Usually this is a very exclusive case in Northwest China, where about 48% of the wheat and 39% of the maize yield were produced by stepped-up cropping [27]. Furthermore, the high rates of nitrogen fertilizer and irrigation amount, which may increase in nitrogen leaching and leading to over-consumption of fresh water resources [27–29].

But above all, the optimum nitrogen application rate in a plastic film mulching ridge-furrow system needs to be determined for high maize yields and potential environmental benefits. The proper nitrogen fertilizer application to meet the crops needs is the key to increase crop yield, nitrogen use efficiency and decrease nitrogen leaching. This requires knowledge of crop nitrogen demand and the amount of available nitrogen offered from the soil through mineralization process. This study evaluated the feasibility of using alternative field management practices to contribute towards food security and sustainable agriculture. Therefore, the aim of the study was to (1) evaluate the effect of mulching and nitrogen fertilizer on the vertical distribution of soil water contents and soil-N content, (2) investigate the soil nitrate-N accumulation, leaching and nitrogen fertilizer use efficiency of maize in Loess Plateau of Northwest China.

# **Materials and Methods**

# Experimental site

The authority responsible for Changwu Experimental Station who issued the permission for each location, and the field is not privately owned field. We confirmed that the field studies did not involve endangered or protected species.

The field experiment was conducted at the Changwu Experimental Station (35°12'N, 107° 40 'E and altitude 1206 m) on the Loess Plateau in Changwu county of Shaanxi Province, China. The climate is temperate semi-arid with a mean annual air temperature of 9.1±2.3°C, a mean monthly maximum temperature of 22°C (July) and a mean monthly minimum temperature of -7°C (January). The average annual sunshine duration is 2230 h with more than 171 frost-free days. The mean annual precipitation from 1990 to 2012 was 571±74 mm, of which approximately 55% fell during the growing season between July and September. The rainfall during the experimental period was measured using an automatic weather station (Changwu experimental station meteorological observatory, WS-STD1, England) at the experimental site. The sum of rainfall during the whole growth period of maize was 396 mm in 2012 and 374 mm in 2013, and this accounted for 71.1% and 68.9% of the annual rainfall, respectively. According to the USDA textural classification system, the soil has a silty loam texture, which is derived from loess with a deep and even soil profile. Soil sample was dried at room temperature (75°C) in the laboratory to a constant weight and sieved (2 mm) to eliminate coarse soil particles. Soil acidity (pH) was measured in an aqueous soil extract in de-ionized water (1:2.5 soils: water). Bulk density was measured by the core method, using cores that measured 3 cm in diameter, 10 cm in length, and 70.68 cm<sup>3</sup> in volume. Field capacity at 33 kPa was determined using a pressure-membrane extraction apparatus. Soil organic matter was determined using the Walkley-Black method [30]. The physicochemical properties of the soil profile were determined in April 2012 and 2013 (Table 1).

# Experimental design

In this experiment, six treatments were designed and applied: (1) a flat plot (8 m × 4 m) with no basal fertilizer, no top dressing and no mulching (CK); (2) plastic film mulching with no basal fertilizer and no top dressing (MN<sub>0</sub>); (3) basal N (80 kg ha<sup>-1</sup>) and P (80 kg ha<sup>-1</sup>) [<u>31</u>] with no top dressing and no mulching (BN<sub>1</sub>); (4) plastic film mulching and basal N (80 kg ha<sup>-1</sup>) and P (80 kg ha<sup>-1</sup>) with no top dressing (MN<sub>1</sub>); (5) basal N (80 kg ha<sup>-1</sup>) and P (80 kg ha<sup>-1</sup>) and P (80 kg ha<sup>-1</sup>) with no mulching (BN<sub>2</sub>); and (6) plastic film mulching with basal N (80 kg ha<sup>-1</sup>) and P (80 kg ha<sup>-1</sup>) and P (80 kg ha<sup>-1</sup>) fertilizer and top dressing N (80 kg ha<sup>-1</sup>) (MN<sub>2</sub>).

The experiment was laid out using a randomized block design with three replications; each plot was 8 m long and 4 m wide. The entire experimental area was ploughed and leveled each year during the three-year period over which the experiment was conducted. Following

Years	Soil depth (cm)	Bulk density (g cm <sup>-3</sup> )	Organic matter (g kg <sup>-1</sup> )	Total C (g kg <sup>-1</sup> )	Total N (g kg <sup>-1</sup> )	NH4 <sup>+</sup> –N (mg kg <sup>-1</sup> )	NO <sub>3</sub> <sup>-</sup> -N (mg kg <sup>-1</sup> )	Avail. P (mg kg <sup>-1</sup> )	Avail. K (mg kg <sup>-1</sup> )
2012	0—30	1.23	12.20	15.80	0.67	3.80	10.56	36.5	130.4
	30—60	1.32	10.10	14.70	0.48	2.70	4.78	24.5	141.7
	60—100	1.38	8.70	13.90	0.17	1.90	1.53	15.6	117.8
2013	0—30	1.25	11.70	17.20	0.59	4.20	8.68	42.3	148.4
	30—60	1.37	9.40	15.50	0.37	3.10	4.02	22.8	135.7
	60—100	1.35	7.80	12.50	0.11	2.10	1.44	13.2	105.6

Table 1. Major soil physicochemical characteristics of the experimental site.

doi:10.1371/journal.pone.0161612.t001

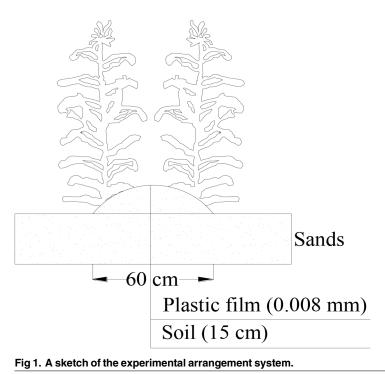
dividing and ridging of 18 experimental plots, basal fertilizers (80 kg N ha<sup>-1</sup> and 80 kg P ha<sup>-1</sup>) were mixed in the soil for the BN<sub>1</sub>, MN<sub>1</sub>, BN<sub>2</sub> and MN<sub>2</sub> treatments. The basal fertilizers application schemes were chosen based on commonly practices used by local farmers. Maize was planted at a 30 cm row and 60 cm line spacing, and a sketch showing the width direction arrangement is presented in <u>Fig 1</u>. Mulching was laid over the soil surface layer of the ridges, 80 cm wide and 0.008 mm thick (Yonggu suye CO., LTD, Shaanxi, China).

The maize breed (*Zea mays* L., cv. 'Liyu 18') was sown on 21 April 2012 and 29 April 2013, using a hole-sowing tool (3-cm diameter). Top dressing N (80 kg ha<sup>-1</sup>) fertilizer was applied in late June (BN<sub>2</sub>, MN<sub>2</sub>). The maize crop was harvested on 18 September 2012 and 28 September 2013. After harvest, the plastic film was gathered and recycled by the manufacturer. Traditional tillage in dry farming areas of northern China involves mouldboard ploughing (motorized) to a depth of 16–18-cm, followed by a sequence of harrowing, smoothing, rolling and hoeing [17].

## Sampling and measurements

During the growing season, the soil water content (N = 3) was measured using the gravimetric method, and the depth interval spacing was 10 cm (from 0 to 100 cm). The soil water content was measured in the middle of the furrows, and the distance from a plant was 10 cm. The measurements were performed for nearly one month within the entire growth period (21 May, 28 June, 4 August and 9 September in 2012, and 19 May, 21 June, 26 July and 1 September in 2013, respectively). Such measurements were taken before rainfall. The soil water content measurements were performed at the same time as the measurements of the soil nitrate-N content [17].

The soil nitrate-N content (N = 3) was measured using a spectrophotometer (UV-VIS 8500II, China), with sampling a depth interval of 10 cm, down to 100 cm, and the horizontal direction was three observation points, near of the plant 5 cm, move towards the furrow 30 cm and move towards the ridge 30 cm.



doi:10.1371/journal.pone.0161612.g001

- First, 0.5 g of fresh soil was placed in a 100-mL triangular flask.
- Then, 50 ml of a 2-mol/L potassium chloride solution was added. The solution was shaken for half an hour until uniformity was reached.
- The solution was filtered, and 5 mL was placed in a spectrophotometer and examined at a wavelength of 210 nm [32].
- The nitrate content was determined using colorimetric analysis.

In this study, the soil nitrate-N below 100 cm soil depth and the ammonium-N throughout the whole soil profile will not be included in the nitrogen content measurements because most of the crop roots were mainly distributed in the soil depth of 0-100-cm [33].

#### Grain yield and nitrogen balance estimation

The maize plants were sampled from a  $4\text{-m}^2$  area in each plot at harvest for the measurements of grain yields and above ground biomass. Subsamples of grain and straw were oven-dried at 75°C for 24 h to calculate the moisture contents and dry matter. The total nitrogen content in grain and straw of the subsamples of both wheat and maize were determined by the micro-Kjeldahl method by digesting the sample in H<sub>2</sub>SO<sub>4</sub>– H<sub>2</sub>O<sub>2</sub> solution [34]. Nitrogen uptake by plants was estimated by multiplying the grain and straw dry matter weight by their nitrogen concentrations [35].

The mass balance approach was used to assess the effect of biomass harvesting on nitrogen transport [36]. The amounts of nitrogen fertilizer application and soil nitrogen residual are the main source of soil nitrate-N. The soil nitrogen exported from the microcosm systems are mainly contained the amounts of nitrogen assimilated by plants, the amounts of nitrogen absorbed by the substrate, other losses, including ammonia volatilization, N<sub>2</sub>O and N<sub>2</sub> emission [37, 38]. The fates of nitrogen fertilizer applied to the ordinary crop field are shown in Fig.2.

Items in the nitrogen balance were estimated in each plot for the two crop growing seasons from March to September in two consecutive years. For each period, the nitrogen balance can be calculated as following [35, 39].

$$N_{initial} + N_{input} + N_{min} = N_{uptake} + N_{residual} + N_{loss} (unit : kg N/ha)$$
(1)

• *N<sub>initial</sub>* is initial soil nitrate-N in the 0–100 cm soil profiles. The initial of soil NO<sub>3</sub><sup>-</sup>-N content was calculated as following.

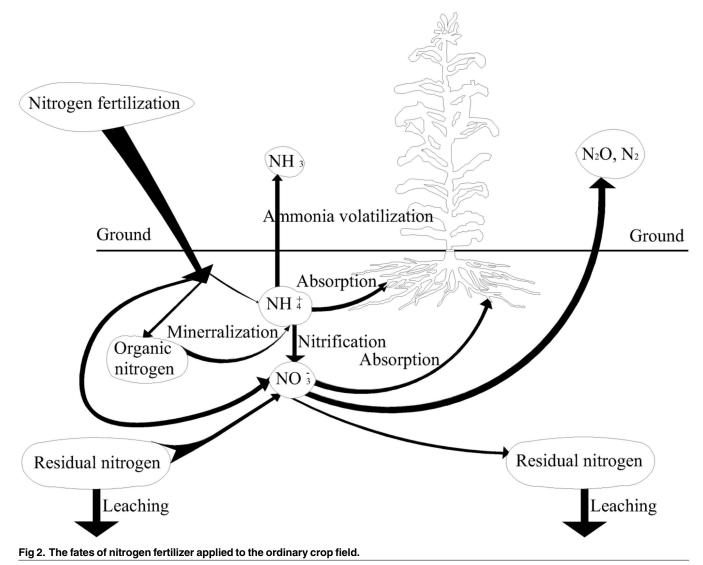
$$N_{initial}$$
, kg  $ha^{-1} = C_1(mg \ kg^{-1}) \times h(cm) \times \rho(g \ cm^{-3}) \times 10 \times 0.01$ 

where  $C_1$  is soil nitrate-N content, h is soils thickness and  $\rho$  is soil bulk density.

- $N_{input}$  is the nitrogen fertilizer application levels (0, 80, and 160 kg N ha<sup>-1</sup>).
- *N<sub>min</sub>* is nitrogen mineralization.
- Nuptake is nitrogen uptake by plants.
- N<sub>residual</sub> is soil nitrate-N residual in the 0–100 cm soil profiles.
- $N_{loss}$  is soil nitrate-N loss in the 0–100 cm soil profiles.

 $N_{loss}$  is considered as mainly soil nitrate-N leaching since other nitrogen losses via volatilization, denitrification and erosion are relatively low under such environmental conditions [40–42].

Seasonal nitrogen mineralization  $(N_{min})$  was calculated by the balance of nitrogen fertilizer application levels and output in the control treatment (one control treatment with no basal



doi:10.1371/journal.pone.0161612.g002

fertilizer, no top dressing and no mulching (CK); another control treatment plastic film mulching with no basal fertilizer and no top dressing  $(MN_0)$ ) as following.

$$N_{min} = N_{uptake, 0} + N_{residual,0} - N_{initial,0} \text{ (unit : kg N ha} - 1)$$
(2)

where  $N_{uptake,0}$ ,  $N_{residual,0}$  and  $N_{initial,0}$  are crop nitrogen uptake, residual and initial soil nitrate-N in the control treatment of 0–100 cm soil profile of the controls, respectively.Nitrogen recovery efficiency (*NRE*, in %) and nitrogen use efficiency (*NUE*, in %) were analyzed using the following equation [43, 44].

$$NRE = \frac{(N_{residual} - N_{initial}) + (N_{uptake} - N_{uptake,0})}{N_{input}} \times 100\%$$
(3)

$$\text{NUE} = \frac{N_{uptake.y}}{N_{input}} \times 100\% \tag{4}$$

where  $N_{uptake,y}$  is the nitrogen uptake contents in grain yield of maize (kg ha<sup>-1</sup>),  $N_{input}$  is nitrogen fertilizer application levels (kg ha<sup>-1</sup>).

The partial factor productivity of the fertilizer (*PFP*, in kg kg<sup>-1</sup>) was determined by the following equation [45-49].

$$PFP = \frac{Y}{F_{input}}$$
(5)

where *Y* is maize yield (kg ha<sup>-1</sup>), and F is the applied fertilizer (kg ha<sup>-1</sup>), i.e. the sum of nitrogen and phosphate fertilizer during each crop growing season.

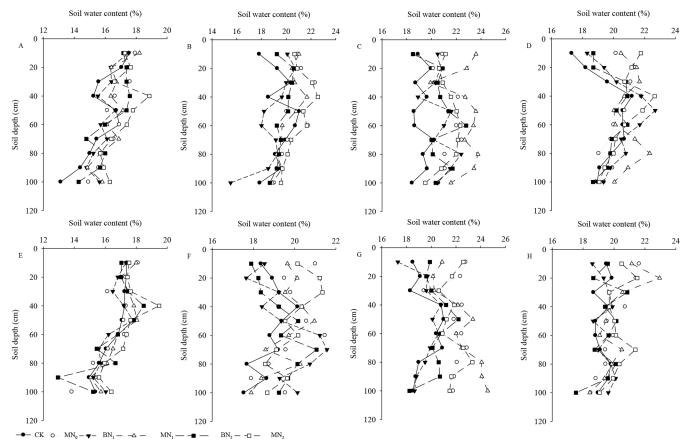
#### Statistical analysis

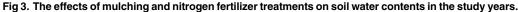
Analysis of variance was conducted on the soil water content, soil nitrate-N content and grain yield, which are using SAS 9.2 (SAS Institute Ltd., North Carolina, USA). Duncan's multiple range test was used for paired mean comparisons at a 0.05 probability level [50].

### **Results and Discussion**

#### Soil water status

The effects of mulching and nitrogen fertilizer treatments on soil water contents in two consecutive years are shown in Fig 3. In the top soil layers, the soil water content was a little high in





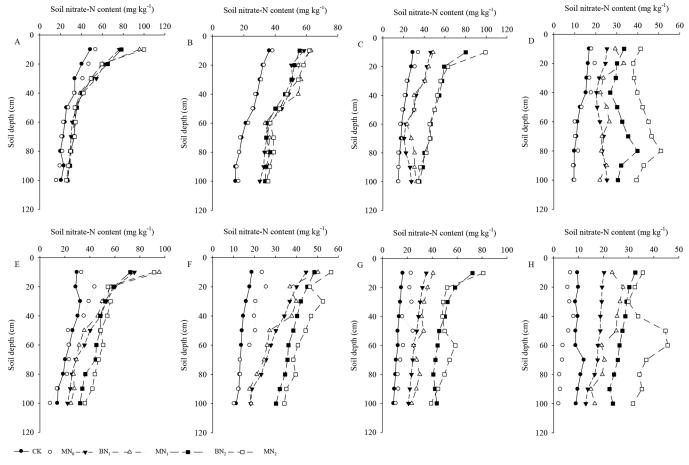
doi:10.1371/journal.pone.0161612.g003

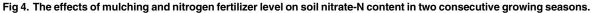
the plastic film mulching than that without mulching. The mean soil water content from 0 to 40 cm without mulching were 3.35% and 2.03% lower than those measured in the corresponding mulching treatments in 31 days after sowing in 2012 and 20 days after sowing in 2013, respectively. Part of the reason may be that plastic film mulching was covered the ridge and furrow, which harvesting system makes better use of spat rain by collecting rainwater from the ridges, then improving water availability to crop growth compared with bare farming practices [5]. The difference of soil water content between mulching and no mulched treatment was significantly increased in 105 days after sowing in 2012 and 88 days after sowing in 2013, the mean soil water content of mulching treatment was 12.22% and 11.72% higher than without mulching. Compared with the CK treatment, the soil water content at harvest in both years was significantly higher in  $N_0$  than in  $N_1$  and  $N_2$  in the 40–100-cm soil layer, with no significant differences between nitrogen fertilizer treatments. In 68 days after sowing, all treatments under plastic film mulching not only significantly increased soil water content in 0–100-cm soil layer, but also regulated soil water distributed in the upper layer compared to their values on 31 days after sowing in 2012. The soil water content in the mulching treatment was higher than that of a bare plot at the time of seeding; after one month, however, these soil water contents were similar [51]. However, at harvest season of maize growth without mulch, the soil water content in all treatments in the 0-40-cm soil layer sharply decreased compared to values on 105 days after sowing in 2012.

The MN<sub>1</sub> and MN<sub>2</sub> treatments had the highest average soil water content at 0-40-cm at whole growing seasons, except 53 days after sowing in 2013. The result indicated that a higher soil water content merely exist in the surface layer under mulching treatment, which was probably due to lower surface run-off and evaporation because there was no change in surface soil porosity [52, 53]. The average soil water content (0–100 cm) in the CK treatment was 10.42%, 18.50% and 10.95% lower than that in the  $MN_0$ ,  $MN_1$  and  $MN_2$  treatments at 105 days after sowing in 2012, respectively, and 12.64%, 14.71% and 11.59% at 88 days after sowing in 2013. The same result was obtained that soil water content in the 20–100-cm layer decreased steadily in all of the treatments, and the soil water content of the mulched treatments were always significantly (p < 0.05) higher than that of CK [54]. The mulching of the ridge and furrow regulated the soil water conditions, which caused the soil water content of the various soil layers to differ from each other. However, the average soil water content in the CK treatment was only 3.70%, 6.69% and 5.82% lower than that in the MN<sub>0</sub>, MN<sub>1</sub> and MN<sub>2</sub> treatments at 134 days after sowing in 2012, respectively, and 3.84%, 4.20% and 4.93% at 125 days after sowing in 2013. The result may be related to the canopy density of crop plants at harvest, and the effect of mulching on soil water contents was decrease with the increase of growth period. Based on the above results, we can draw a conclusion that plastic film mulching adjusts the regularity of the vertical distribution of the soil water is limited. These results are compatible to those of previous studies. The soil water content was significantly decreased in the mulching treatment compared with no-mulching at the same fertilizer in June, and there was no significant difference in September [17]. The soil water content between mulching and no-mulching treatment variations were reduced from mid-June to September, most likely because of the more robust canopy shading at the late growth stage [1, 55, 56].

#### Soil nitrate-N content

The effects of mulching and nitrogen fertilizer level on soil nitrate-N content in two consecutive growing seasons are shown in Fig 4. The soil nitrate-N content was significantly decreased with increase of the soil depth under basal nitrogen fertilizer treatments in 31 days after sowing in 2012 (Fig 4A). In BN<sub>1</sub>, MN<sub>1</sub>, BN<sub>2</sub> and MN<sub>2</sub> treatments, the mean soil nitrate-N content in





doi:10.1371/journal.pone.0161612.g004

top soil layer (0–50-cm) was 46.04%, 46.22%, 43.63% and 47.15% higher than the upper soil layer (50–100-cm). Well, there are two reasons, one because the basal fertilizer was mainly in the surface layer due to low rainfall [57], and the other reason is that the soil organic matter content in the surface layer resulted from nitrate-N via digestive functions [58]. The nitrogen fertilizer treatment significantly increased the soil nitrate-N content in the early growth stage compared with the CK treatment. However, there was no significant difference between mulching and no mulched treatment at the same nitrogen fertilizer levels. The gap between the nitrogen fertilizer and no fertilizer treatment was significantly increased in 68 days after sowing in 2012 (Fig 4B). The mean soil nitrate-N content in CK was 42.90% and 42.78% lower than BN<sub>1</sub> and BN<sub>2</sub> in mulching treatment, and the mean soil nitrate-N content in MN<sub>0</sub> was 44.95% and 45.65% lower than MN<sub>1</sub> and MN<sub>2</sub> in no mulch treatment. The plastic film mulching treatment was particularly effective when compared with the nitrogen fertilizer application treatment. The mean soil nitrate-N content in CK was only 2.32% lower than MN<sub>0</sub> treatment, and the BN<sub>2</sub> was 7.23% lower than MN<sub>2</sub> treatment. The same result was discovered that the ability of the plastic film mulching to improve the soil water content, meanwhile, the availability nitrogen was improved with mulching [59].

The nitrogen fertilizer applications significantly affect the soil nitrate-N content in the soil profile of 0–60-cm in 105 days after sowing in 2012, and the soil nitrate-N content in topdress-ing nitrogen treatments was found a high concentration in top soil layers of 0–20-cm ( $\underline{Fig 4C}$ ).

The mulching treatment increased the soil nitrate-N content was only observed in the 0-40-cm soil layers. Compared with the CK treatment, the soil nitrate-N content was significantly lower in N<sub>0</sub> than in N<sub>1</sub> and N<sub>2</sub> with mulching treatment in the 0-100-cm soil layer, and the mean soil nitrate-N content in CK was 39.12% and 60.67% lower than MN<sub>1</sub> and MN<sub>2</sub> treatment. However, there was no significant difference in soil nitrate-N content at the same levels of nitrogen fertilizer application. The soil nitrate-N content was increased with the increase of soil depth from 20 cm to 80 cm in 134 days after sowing in 2012 (Fig 4D). The reason may be the higher nitrogen application rate have exceeded the nitrogen uptake by plants and contributed to soil nitrate-N accumulation in the 40–100-cm soil layer [60, 61].

In the basal and top dressing treatments, the mean soil nitrate-N content in plastic film mulching treatment was 24.41% higher than without mulch treatment in 0–100-cm soil layer, but the basal and no top dressing was 8.45% higher than without mulch treatment and no fer-tilizer treatment was 6.63% higher than without mulch treatment. The lowest soil nitrate-N content in CK treatment, which was 44.71%, 49.39%, 60.13% and 69.86% lower than BN<sub>1</sub>, MN<sub>1</sub>, BN<sub>2</sub> and MN<sub>2</sub> treatments, respectively. The soil nitrate-N content in 0–100-cm soil layer had the same trend of change law in the whole growth period in 2013. The only difference is that the soil nitrate-N content was not increased with the increase of soil depth from 20 cm to 80 cm in 125 days after sowing in 2013, except the MN<sub>2</sub> treatment. The similar results was reported that soil moisture had a significant influence on soil nitrate-N movement in the 0–100-cm soil profiles [62]. The content of soil nitrate-N in the 20–80-cm soil layers was only slightly increased in the treatments of 200 kg N ha<sup>-1</sup> [35, 63].

#### Changes in nitrate-N in the soil profiles

The dynamics of the soil nitrate-N in the root region area of the no-fertilizer treatment with plastic film mulching in 2012 and 2013 are shown in Fig 5. Soil nitrate-N in the 0–100-cm profiles ranged from 8.4 mg kg<sup>-1</sup> to 63.0 mg kg<sup>-1</sup> during the 31 days after sowing in 2012 and was similar in 2013 (Fig 5A and 5E). The soil nitrate-N concentration was consistently decreasing with growing stages and the content of soil nitrate-N was little higher in both sides of root

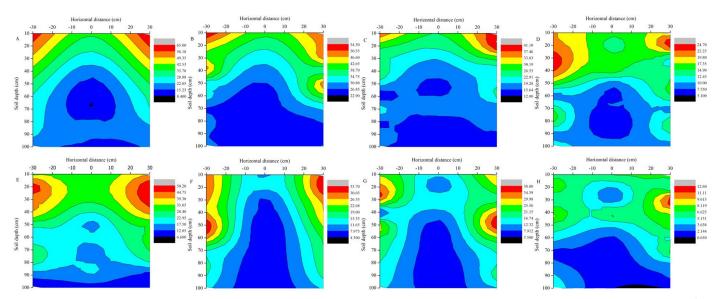


Fig 5. The effects of mulching and no-fertilizer on the vertical distribution of nitrate-N content in two consecutive growing seasons (mg kg<sup>-1</sup>). 2012: (A) 31 days after sowing, (B) 68 days after sowing, (C) 105 days after sowing and (D) 134 days after sowing; 2013: (E) 20 days after sowing, (F) 53 days after sowing, (G) 88 days after sowing and (H) 125 days after sowing.

doi:10.1371/journal.pone.0161612.g005

system. The results indicate that mean nitrate-N concentration in 0–100-cm profiles at 31 days after sowing was 2.22 times higher than the mean nitrate-N concentration at harvest time. In the current experiments, soil nitrate-N in the 0–100-cm soil layer ranged from 5.1 mg kg<sup>-1</sup> to 24.7 mg kg<sup>-1</sup> at harvest in 2012 and from 0.65 mg kg<sup>-1</sup> to 12.6 mg kg<sup>-1</sup> in 2013 (Fig 5D and 5H). There was a large horizontal difference in the soil nitrate-N concentration in the top layers (0–40-cm) about a month after sowing in two consecutive years. The trend in the soil nitrate-N content distribution exhibited symmetrical shapes along the center of the furrow.

The effects of mulching and basal fertilizer application on soil nitrate-N concentration in the soil profiles are shown in Fig 6. The vertical distribution of soil nitrate-N was similar to the treatment without nitrogen fertilizer at 31 days after sowing, but the contents of soil nitrate-N in basal fertilizer treatment was significantly higher than that without fertilizer treatment (Fig 6A). The mean soil nitrate-N concentration in the 0–100-cm soil layer in MN<sub>1</sub> was 28.91% higher than MN<sub>0</sub> treatment. In the whole growth period, the soil nitrate-N concentration was also sustained downward trend. The soil nitrate-N in the top soil layers was move downward to the soil layer of 60–90-cm in 68 days after sowing in 2012 (Fig 6B). In 105 days after sowing, the standard symmetrical distribution reduced gradually with the soil depth, but persisted under the plastic film mulching conditions (Fig 6C). The soil nitrate-N concentration in the root absorption area was lower than in the other areas, and the trend gradually increased with the advancement of reproductive period. The soil nitrate-N in 0-30-cm layers was generally higher in the earlier stage of maize growth than later period. At harvest, the soil nitrate-N concentration was significantly decreased in the whole soil profiles, and the content of soil nitrate-N was ranged from 18.6 mg kg<sup>-1</sup> to 40.1 mg kg<sup>-1</sup> in 2012 and from 10.1 mg kg<sup>-1</sup> to 31.1 mg  $kg^{-1}$  in 2013 (Fig 6D and 6H).

The vertical distribution of the soil nitrate-N in root area of the basal-topdressing-fertilizer treatment with plastic film mulching in 2012 and 2013 are shown in Fig 7. The results indicate that high contents of soil nitrate-N were mainly distributed at 0–20-cm at 31 days after sowing, and the soil nitrate-N concentration in the basal-topdressing-fertilizer treatment was 1.58 times higher than that did not receive fertilizer (Fig 7A). The mean soil nitrate-N content was

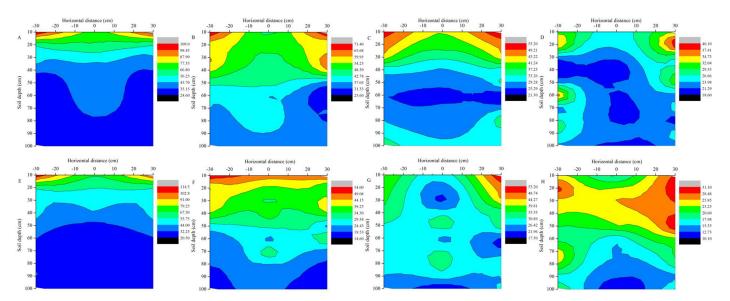


Fig 6. The effects of mulching and basal-fertilizer on the vertical distribution of nitrate-N content in two consecutive growing seasons (mg kg<sup>-1</sup>). 2012: (A) 31 days after sowing, (B) 68 days after sowing, (C) 105 days after sowing and (D) 134 days after sowing; 2013: (E) 20 days after sowing, (F) 53 days after sowing, (G) 88 days after sowing and (H) 125 days after sowing.

doi:10.1371/journal.pone.0161612.g006

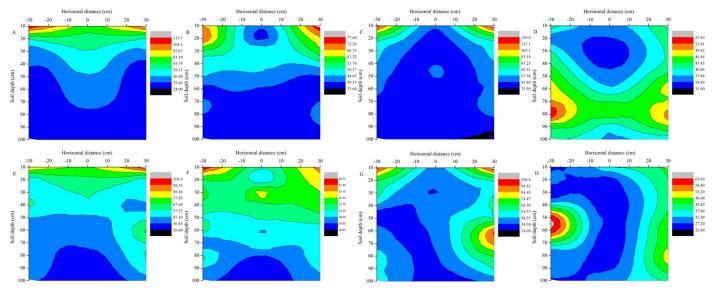


Fig 7. The effects of mulching and basal-topdressing-fertilizer on the vertical distribution of nitrate-N content in two consecutive growing seasons (mg kg<sup>-1</sup>). 2012: (A) 31 days after sowing, (B) 68 days after sowing, (C) 105 days after sowing and (D) 134 days after sowing; 2013: (E) 20 days after sowing, (F) 53 days after sowing, (G) 88 days after sowing and (H) 125 days after sowing.

doi:10.1371/journal.pone.0161612.g007

ranged from 25.6 mg kg<sup>-1</sup> to 100.0 mg kg<sup>-1</sup> at 31 days after sowing in 2012. The nitrate-N in the root zone was reduced in the soils of the basal and top dressing treatments with the plastic film mulching at 68 and 53 days after sowing in 2012 and 2013, respectively. There were significantly soil nitrate-N concentration differences in the top soil layers (0–40-cm), but there was no significant difference in the soil nitrate-N content below 50 cm, and the symmetrical distribution was the same as that observed in the MN<sub>1</sub> treatment in the top layers (0–40-cm) after topdressing treatment. The mean soil nitrate-N content in the topsoil (0–40-cm) was reduced to 39.31 mg kg<sup>-1</sup> from 67.69 mg kg<sup>-1</sup> at 134 days after sowing in 2012. The soil nitrate-N content in the subsoil (60–100-cm) increased at 105 and 88 days after sowing compared with 68 and 53 days after sowing in 2012 and 2013, respectively. Especially, there was a nitrate-N accumulation area coming close to 70 cm in 2012 and 60 cm in 2013 at harvest time.

Overall, the mean soil nitrate-N content with basal-fertilizer treatment increased to approximately 13.44% at 31 days after sowing compared with no-fertilizer treatment. In addition, the basal-topdressing-fertilizer treatment greatly increased the soil nitrate-N content in the upper layer of soil (0–40-cm), and the mean soil nitrate-N content was increased nearly 50 mg kg<sup>-1</sup> at 105 days after sowing compared with no-fertilizer treatment. The soil nitrate-N was concentrated at 60 cm to 80 cm at harvest time in top dressing treatment, and there was no difference along the entire soil profile in all treatment. Previous studies have suggested that the amount of soil nitrate-N content in the topsoil (0–50-cm) was significantly different from that in the subsoil (50–100-cm), and the subsoil nitrate residues were well correlated with root intensity [64]. We found that the nitrate-N concentration in the root absorption area was lower than in the other areas.

#### Soil nitrate-N leaching and balance estimation

The soil nitrate-N leached varied considerably between the different plastic film mulching and fertilization treatments, ranging from 0 kg ha<sup>-1</sup> to 55.32 kg ha<sup>-1</sup> in 2012 and from 0 kg ha<sup>-1</sup> to 70.11 kg ha<sup>-1</sup> in 2013 (<u>Table 2</u>). There was a significantly increase in soil nitrate-N leaching



Table 2. Soil starting Nitrogen ( $N_{initial}$ ), nitrogen input ( $N_{input}$ ), nitrogen mineralization ( $N_{min}$ ), nitrogen uptake by plants ( $N_{uptake}$ ), soil nitrate-N residual ( $N_{residual}$ ) in the 0–100-cm profiles and nitrogen leaching ( $N_{loss}$ ) below 100 cm depth as affected by mulching and nitrogen fertilizer application rate in the maize growing system in 2012 and 2013 (kg ha<sup>-1</sup>).

Treatment		<b>N</b> initial	N <sub>input</sub>	N <sub>min</sub>	N <sub>uptake</sub>	N <sub>residual</sub>	N <sub>loss</sub>			
2012	СК	66.34	0	20.22	56.23±2.94e	30.32±2.15d	-			
	MNo	66.34	0	20.70	52.36±0.79e	34.67±1.81d	-			
	BN <sub>1</sub>	66.34	80	20.22	75.65±2.2d	61.25±2.02c	29.67±4.21b			
	MN <sub>1</sub>	66.34	80	20.70	80.63±2.89c	64.75±2.19c	21.18±3.68c			
	BN <sub>2</sub>	66.34	160	20.22	105.27±4.04b	85.97±3.6b	55.32±7.62a			
	MN <sub>2</sub>	66.34	160	20.70	112.72±1.84a	102.05±6.54a	31.78±4.72b			
	Correlation coefficient (r)									
	N <sub>input</sub> × N <sub>uptake</sub>									
	N <sub>input</sub> × N <sub>residual</sub> 0.9814				0.9814					
	N <sub>input</sub> × N <sub>loss</sub>			0.7155						
2013	СК	56.85	0	18.82	52.95±1.35d	22.74±2.78d	-			
	MNo	56.85	0	13.11	52.35±1.37d	17.63±4.92d	-			
	BN <sub>1</sub>	56.85	80	18.82	69.38±3.78c	46.02±3.69c	40.29±3.41b			
	MN <sub>1</sub>	56.85	80	13.11	72.55±4.88c	52.91±3.54c	24.52±8.37c			
	BN <sub>2</sub>	56.85	160	18.82	98.20±9.76b	67.37±7.67b	70.11±15.84a			
	MN <sub>2</sub>	56.85	160	13.11	109.25±1.63a	96.38±4.59a	24.35±4.88c			
	Correlation coefficient (r)									
	N <sub>input</sub> × N <sub>uptake</sub> 0.9749									
	N <sub>input</sub> × N <sub>residual</sub> 0.9445									
	N <sub>input</sub> × N <sub>loss</sub>	0.3975								

Means within columns followed by the same lowercase letters are not significantly different (*p* < 0.05) according to Duncan's multiple range tests for irrigation treatments within same season.

doi:10.1371/journal.pone.0161612.t002

with the increase of nitrogen fertilizer application rate. The plastic film mulching has a fine effect on preventing the soil nitrate-N leaching from top to upper soil layers. The soil nitrate-N leaching amount in mulching treatment was 28.61% and 39.14% lower than no-mulching in basal-fertilizer treatment in both years, and the mulch effect attained to 42.55% and 65.27% in basal-topdressing-fertilizer application. These previous studies reported that the application of higher levels of nitrogen resulted in higher soil nitrate-N leaching from the soil, greatly exceeding the crop requirement and resulting in lower fertilizer use efficiency [27, 65].

The nitrogen fertilizer application levels was significantly affect the nitrate-N residual amount, and the mulching was only obviously effect the nitrogen residual amount in basal-top-dressing-fertilizer treatment in two consecutive years. The highest nitrogen residual was obtained in  $MN_2$  treatment, which was 15.75%, 36.55%, 39.88%, 66.02% and 70.29% higher than  $BN_2$ ,  $MN_1$ ,  $BN_1$ ,  $MN_0$  and CK treatment in 2012, and the similar result was observed in 2013. For this reason, many scholars have conducted a lot of research, residual nitrate-N increases quickly when the nitrogen fertilizer application rate exceeds a certain value, but that corresponding grain yield do not increase significantly after this certain value is reached [66, 67]. The variation tendency of nitrogen uptake was similar to nitrogen residual, but the single factors of mulch or nitrogen fertilizer were significant for nitrogen uptake amount. Surprisingly, the nitrogen uptake amount in mulching treatment was 6.88% lower than that without mulch treatment in 2012. However, the  $MN_1$  treatment was 6.58% higher than  $BN_1$  treatment and the  $MN_2$  treatment was 7.08% higher than  $BN_2$  treatment in 2012, and the result was similar as 2013.

Treatment		GY (Mg ha <sup>−1</sup> )	DM (Mg ha <sup>−1</sup> )	NRE (%)	NUE (%)	PFP (kg kg <sup>-1</sup> )	
2012	СК	3.75±0.33d	10.12±0.53e	-	_	_	
	MNo	3.33±0.06d	9.43±0.14e	-	-	_	
	BN <sub>1</sub>	4.93±0.39c	12.48±0.36d	17.91±5.26	28.12±1.47	30.84±2.42	
	MN <sub>1</sub>	5.19±0.09bc	13.3±0.48c	33.35±4.60	29.45±0.45	32.46±0.54	
	BN <sub>2</sub>	5.63±0.14b	15.79±0.61b	42.92±4.67	18.91±0.55	23.45±0.60	
	MN <sub>2</sub>	6.72±0.36a	16.91±0.28a	60.05±2.95	20.16±0.72	28.01±1.51	
2013	СК	3.57±0.24d	9.8±0.25d	-	_	_	
	MNo	3.24±0.28d	9.68±0.25d	-	-	_	
	BN <sub>1</sub>	4.76±0.07c	11.79±0.64c	6.97±4.26	26.48±0.67	29.77±0.44	
	MN <sub>1</sub>	5.53±0.24b	12.33±0.83c	20.30±10.46	29.45±0.77	34.58±1.47	
	BN <sub>2</sub>	5.54±0.36b	13.75±1.37b	34.85±9.90	17.34±0.95	23.09±1.49	
	MN <sub>2</sub>	6.56±0.08a	15.29±0.23a	60.25±3.05	18.14±1.22	27.34±0.34	

Table 3. The effects of mulching, basal fertilizer and top dressing nitrogen fertilizer on grain yield, dry matter accumulation, Nitrogen recovery efficiency (NRE), nitrogen use efficiency (NUE) and the partial factor productivity of the fertilizer (PFP) in the study years.

Means within columns followed by the same lowercase letters are not significantly different (p < 0.05) according to Duncan's multiple range tests for irrigation treatments within same season.

doi:10.1371/journal.pone.0161612.t003

# Grain yield and nitrogen use efficiency

The effect of mulching, basal fertilizer and top dressing nitrogen fertilizer on grain yield, dry matter accumulation, Nitrogen recovery efficiency (NRE), nitrogen use efficiency (NUE) and the partial factor productivity of the fertilizer (PFP) are shown in Table 3. The result indicated that higher grain yield of maize was observed in CK treatment compared with the MN<sub>0</sub> treatment, but there was no significant difference between the mulching and no-mulching treatments under no basal fertilizer or top dressing. However, there was a significant difference for the plastic film mulching treatment with basal fertilizer or top dressing, and plastic film mulching had a positive effect on grain yield. The yield increased with an increase in the basal fertilizer and plastic film mulching, and the grain yield in MN1 treatment increase 5.27% and 16.18% compared with  $BN_1$  treatment in both years. Further, the  $MN_2$  treatment was 19.46% and 18.40% higher than BN<sub>2</sub> treatment in 2012 and 2013, respectively. The yield increased with an increase in the basal fertilizer, top dressing and plastic film mulching, and the grain yield increase ranged from 31.41% to 79.06% compared with the CK treatment in 2012 and from 33.30% to 83.61% in 2013. Other studies found that film mulching in field experiments increased the maize grain yield by approximately 20-30% in very wet years, 60-95% in average and drought years [68]. Additional mulch in furrows increased the maize grain yield by 8–25% in the semi-arid Loess region of northwestern China [69].

The dry matter accumulation of maize was increased with the increase of nitrogen fertilizer application rate, and the plastic film mulching was significantly increased the dry matter accumulation under basal, top dressing fertilizer conditions. Compared to CK treatment, the dry matter accumulation was 23.31%, 31.43%, 55.99% and 67.05% higher in  $BN_1$ ,  $MN_1$ ,  $BN_2$  and  $MN_2$  treatment in 2012, and the result was similar as 2013. However, the dry matter accumulation in  $MN_0$  treatment was 6.88% lower than CK treatment in 2012.

The nitrogen recovery efficiency was increased with the increase of nitrogen fertilizer application rate and plastic film mulching. The nitrogen recovery efficiency was ranged from 17.91% to 60.05% in 2012 and from 6.97% to 60.25% in 2013. In two consecutive years, the highest nitrogen recovery efficiency was also observed in  $MN_2$  treatment. However, the  $BN_2$ treatment was only 42.92% and 34.85%, which was significantly lower than  $MN_2$  treatment. The result indicated that the mulching was an obvious increase in nitrogen recovery efficiency with nitrogen application. In 2012, the nitrogen use efficiency and partial factor productivity of the fertilizer did not significantly differ between treatments. The more nitrogen fertilizer application, the lower values of nitrogen use efficiency and partial factor productivity of the fertilizer was obtained in both year.

# Conclusions

In the topsoil layer, the soil water content in the mulching treatment was significantly higher than that without mulching treatment. High soil nitrate-N content was mainly distributed in the 0–40-cm soil layers with basal fertilizer, and the soil nitrate-N was concentrated at 60 cm to 80 cm at harvest time in top dressing treatment. The yield increased with an increase in the basal fertilizer, top dressing and plastic film mulching, and the grain yield increase ranged from 31.41% to 83.61% in two consecutive years. The MN<sub>1</sub> and MN<sub>2</sub> treatment is recommended because it increased the grain yield and improved the fertilizer use efficiency, compared with the no-mulching treatment.

# **Supporting Information**

**S1 File. Data of mean soil water contents in both years.** (XLS)

**S2** File. Data of mean soil nitrate-N contents in both years. (XLS)

# Acknowledgments

The authors are thankful to Pankaj Kumar Arora who gives us the valuable advices and anonymous reviewers for their valuable comments on this paper.

## **Author Contributions**

Data curation: XKW YYX.

Funding acquisition: XKW YYX.

Investigation: XKW YYX.

Project administration: XKW YYX.

**Resources:** XKW YYX.

Writing - original draft: XKW YYX.

Writing - review & editing: XKW.

#### References

- 1. Bu LD, Liu JL, Zhu L, Luo SS, Chen XP, Li SQ, et al. The effects of mulching on maize growth, yield and water use in a semi-arid region. Agr. Water Manage. 2013; 123:71–78.
- 2. Hopen HJ. Effect of black and transparent polyethylene mulches on soil temperature, sweet corn growth and maturity in cool growing season. J. Am. Soc. Hortic. Sci. 1964; 89:415–420.
- Lal R. Soil temperature, soil moisture and maize yield from mulched and unmulched tropical soils. Plant Soil. 1974; 40:129–143.
- Andrew RH, Schlough DA, Tenpas GH. Some relationships of a plastic mulch to sweet corn maturity. Agron. J. 1976; 68:422–425.

- Zhou LM, Li FM, Jin SL, Song Y. How two ridges and the furrow mulched with plastic film affect soil water, soil temperature and yield of maize on the semiarid Loess Plateau of China. Field Crop. Res. 2009; 113:41–47.
- 6. Li FM, Wang J, Xu JZ, Xu HL. Productivity and soil response to plastic film mulching durations for spring wheat on entisols in the semiarid Loess Plateau of China. Soil Till. Res. 2004; 78:9–20.
- 7. Stapleton J, Quick J, DeVay J. Soil solarization: effects on soil properties, crop fertilization and plant growth. Soil Biol. Biochem. 1985; 17:369–373.
- Cook HF, Valdes GSB, Lee HC. Mulch effects on rainfall interception, soil physical characteristics and temperature under Zea mays L. Soil Till. Res. 2006; 91:227–235.
- Zhang G, Deng W, Yang Y, Salama R. Evolution study of a regional groundwater system using hydrochemistry and stable isotopes in Songnen Plain, northeast China. Hydrol. Process. 2007; 21:1055– 1065.
- De Silva SH, Cook HF. Soil physical conditions and performance of cowpea following organic matter amelioration of sand. Commun. Soil Sci. Plant Anal. 2003; 34:1039–1058.
- Clark LJ, Whalley WR, Barraclough PB. How do roots penetrate strong soil?. Plant Soil. 2003; 255:93– 104.
- 12. Kang SZ, Gu BJ, Du TS, Zhang JH. Crop coefficient and ratio of transpiration to evapotranspiration of winter wheat and maize in a semi-humid region. Agr. Water Manage. 2003; 59:239–254.
- Liu CM, Zhang XY, Zhang YQ. Determination of daily evaporation and evapotranspiration of winter wheat and maize by large-scale weighing lysimeter and micro-lysimeter. Agr. Forest Meteorol. 2002; 111:109–120.
- Qin W, Hu C, Oenema O. Soil mulching significantly enhances yields and water and nitrogen use efficiencies of maize and wheat: a meta-analysis. Sci. Rep-UK. 2015; 5:16210.
- Liu CA, Zhou LM, Jia JJ, Wang LJ, Si JT, Li X, et al. Maize yield and water balance is affected by nitrogen application in a film-mulching ridge–furrow system in a semiarid region of China. Eur. J. Agron. 2014; 52:103–111.
- Gao Y, Xie Y, Jiang H, Wu B, Niu J. Soil water status and root distribution across the rooting zone in maize with plastic film mulching. Field Crop. Res. 2014; 156:40–47.
- Wang XK, Li ZB, Xing YY. Effects of mulching and nitrogen on soil temperature, water content, nitrate-N content and maize yield in the Loess Plateau of China. Agr. Water Manage. 2015; 161:53–64.
- Jordán A, Zavala LM, Gil J. Effects of mulching on soil physical properties and runoff under semi-arid conditions in southern Spain. Catena. 2010; 81:77–85.
- Mancinelli R, Marinari S, Brunetti P, Radicetti E, Campiglia E. Organic mulching, irrigation and fertilization affect soil CO2 emission and C storage in tomato crop in the Mediterranean environment. Soil Till. Res. 2015; 152:39–51.
- Hernández M, Echarte L, Della Maggiora A, Cambareri M, Barbieri P, Cerrudo D. Maize water use efficiency and evapotranspiration response to N supply under contrasting soil water availability. Field Crop. Res. 2015; 178:8–15.
- Dharmakeerthi RS, Kay BD. Spatial variability of corn yield and yield response to fertilizer nitrogen: role of organic carbon. Commun. Soil Sci. Plant Anal. 2013; 44:2271–2287.
- Placella SA, Firestone MK. Transcriptional response of nitrifying communities to wetting of dry soil. Appl. Environ. Microb. 2013; 79:3294–3302.
- Yang X, Lu Y, Tong Y, Yin X. A 5-year lysimeter monitoring of nitrate leaching from wheat–maize rotation system: Comparison between optimum N fertilization and conventional farmer N fertilization. Agr. Ecosyst. Enviro. 2015; 199:34–42.
- Ziadi N, Bélanger G, Claessens A. Relationship between soil nitrate accumulation and in-season corn N nutrition indicators. Can. J. Plant Sci. 2012; 92:331–339.
- Djaman K, Irmak S, Martin D, Ferguson R, Bernards M. Plant nutrient uptake and soil nutrient dynamics under full and limited irrigation and rainfed maize production. Agron. J. 2013; 105:527–538.
- Li P, Chen F, Cai H, Liu J, Pan Q, Liu Z, et al. A genetic relationship between nitrogen use efficiency and seedling root traits in maize as revealed by QTL analysis. J. Exp. Bot. 2015:erv127.
- Jia X, Shao L, Liu P, Zhao B, Gu L, Dong S, et al. Effect of different nitrogen and irrigation treatments on yield and nitrate leaching of summer maize (Zea mays L.) under lysimeter conditions. Agr. Water Manage. 2014; 137:92–103.
- Gentry LE, David MB, McIsaac GF. Variation in riverine nitrate flux and fall nitrogen fertilizer application in east-central Illinois. J Environ. Qual. 2014; 43:1467–1474. doi: <u>10.2134/jeq2013.12.0499</u> PMID: <u>25603094</u>

- Leach AM, Galloway JN, Bleeker A, Erisman JW, Kohn R, Kitzes J. A nitrogen footprint model to help consumers understand their role in nitrogen losses to the environment. Environ. Dev. 2012; 1:40–66.
- Elia A, Conversa G. Agronomic and physiological responses of a tomato crop to nitrogen input. Eur. J. Agron. 2012; 40:64–74.
- Murungu FS, Chiduza C, Muchaonyerwa P, Mnkeni PNS. Mulch effects on soil moisture and nitrogen, weed growth and irrigated maize productivity in a warm-temperate climate of South Africa. Soil Till. Res. 2011; 112:58–65.
- Griffin G, Jokela W, Ross D, Pettinelli D, Morris T, Wilf A. Recommended soil nitrate tests. Recommended Soil Testing Procedures for the Northeastern United States. Coop. Bullet. 2009:27–38.
- Liu X, Ju X, Zhang F, Pan J, Christie P. Nitrogen dynamics and budgets in a winter wheat–maize cropping system in the North China Plain. Field Crop. Res. 2003; 83:111–124.
- Barbano D, Clark J. Kjeldahl method for determination of total nitrogen content of milk: collaborative study. J Assoc. Off. Anal. Chem. 1990; 73:849–859.
- 35. Fang Q, Yu Q, Wang E, Chen Y, Zhang G, Wang J, et al. Soil nitrate accumulation, leaching and crop nitrogen use as influenced by fertilization and irrigation in an intensive wheat–maize double cropping system in the North China Plain. Plant Soil. 2006; 284:335–350.
- **36.** Yang Z, Wang Q, Zhang J, Xie H, Feng S. Effect of plant harvesting on the performance of constructed wetlands during summer. Water-SUI. 2016; 8:24.
- Wu H, Zhang J, Wei R, Liang S, Li C, Xie H. Nitrogen transformations and balance in constructed wetlands for slightly polluted river water treatment using different macrophytes. Environ. Sci. Pollut. Res. 2013; 20:443–451.
- Zhou S, Hosomi M. Nitrogen transformations and balance in a constructed wetland for nutrient-polluted river water treatment using forage rice in Japan. Ecol. Eng. 2008; 32:147–155.
- Mekonnen MM, Lutter S, Martinez A. Anthropogenic nitrogen and phosphorus emissions and related grey water footprints caused by EU-27's crop production and consumption. Water-SUI. 2016; 8:30.
- Chen X, Cui Z, Fan M, Vitousek P, Zhao M, Ma W, et al. Producing more grain with lower environmental costs. Nature. 2014; 514:486–489. doi: <u>10.1038/nature13609</u> PMID: <u>25186728</u>
- Zhang WF, Dou ZX, He P, Ju XT, Powlson D, Chadwick D, et al. New technologies reduce greenhouse gas emissions from nitrogenous fertilizer in China. P. Natl. Acad. Sci. USA. 2013; 110:8375–8380.
- 42. Windham-Myers L, Fleck JA, Ackerman JT, Marvin-DiPasquale M, Stricker CA, Heim WA, et al. Mercury cycling in agricultural and managed wetlands: A synthesis of methylmercury production, hydrologic export, and bioaccumulation from an integrated field study. Sci. Total Environ. 2014; 484:221–231. doi: 10.1016/j.scitotenv.2014.01.033 PMID: 24530187
- Fiez T, Pan W, Miller B. Nitrogen use efficiency of winter wheat among landscape positions. Soil Sci. Soc. Am. J. 1995; 59:1666–1671.
- Šturm M, Kacjan-Maršić N, Zupanc V, Bračič-Železnik B, Lojen S, Pintar M. Effect of different fertilisation and irrigation practices on yield, nitrogen uptake and fertiliser use efficiency of white cabbage (Brassica oleracea var. capitata L.). Sci. Hortic. 2010; 125:103–109.
- Fernández-Escobar R, Antonaya-Baena MF, Sánchez-Zamora MA, Molina-Soria C. The amount of nitrogen applied and nutritional status of olive plants affect nitrogen uptake efficiency. Sci. Hortic. 2014; 167:1–4.
- 46. Qin W, Wang D, Guo X, Yang T, Oenema O. Productivity and sustainability of rainfed wheat-soybean system in the North China Plain: results from a long-term experiment and crop modelling. Sci. Rep-UK. 2015; 5:17514.
- Olk D, Cassman K, Simbahan G, Cruz PS, Abdulrachman S, Nagarajan R, et al. Interpreting fertilizeruse efficiency in relation to soil nutrient-supplying capacity, factor productivity, and agronomic efficiency. Nutr. Cycl. Agroecosys. 1998; 53:35–41.
- Nin A, Arndt C, Hertel TW, Preckel PV. Bridging the gap between partial and total factor productivity measures using directional distance functions. Am. J. Agr. Econ. 2003; 85:928–942.
- **49.** Yadav R. Factor productivity trends in a rice-wheat cropping system under long-term use of chemical fertilizers. Exp. Agr. 1998; 34:1–18.
- McCullough BD, Wilson. B. On the accuracy of statistical procedures in Microsoft Excel 2000 and Excel XP. Comput. Stat. Data An. 2002; 40:713–721.
- Wang Y, Xie Z, Malhi SS, Vera CL, Zhang Y, Wang J. Effects of rainfall harvesting and mulching technologies on water use efficiency and crop yield in the semi-arid Loess Plateau, China. Agr. Water Manage. 2009; 96:374–382.
- Yang J, Wan S, Deng W, Zhang G. Water fluxes at a fluctuating water table and groundwater contributions to wheat water use in the lower Yellow River flood plain, China. Hydrol. Process. 2007; 21:717–724.

- Ssali H, McIntyre BD, Gold CS, Kashaija IN, Kizito F. Effects of mulch and mineral fertilizer on crop, weevil and soil quality parameters in highland banana. Nutr. Cycl. Agroecosys. 2003; 65:141–150.
- Jia Y, Li F-M, Wang X-L, Yang S-M. Soil water and alfalfa yields as affected by alternating ridges and furrows in rainfall harvest in a semiarid environment. Field Crop. Res. 2006; 97:167–175.
- Medrano H, Tomás M, Martorell S, Escalona JM, Pou A, Fuentes S, et al. Improving water use efficiency of vineyards in semi-arid regions: A review. Agron. Sustain. Dev. 2015; 35:499–517.
- Mupangwa W, Twomlow S, Walker S. Reduced tillage and nitrogen effects on soil water dynamics and maize (Zea mays L.) yield under semi-arid conditions. Inter. J. Agr. Sust. 2016; 14:13–30.
- 57. Lu X, Li Z, Sun Z, Bu Q. Straw mulching reduces maize yield, water, and nitrogen use in Northeastern China. Agron. J. 2015; 107:406–414.
- Yagioka A, Komatsuzaki M, Kaneko N, Ueno H. Effect of no-tillage with weed cover mulching versus conventional tillage on global warming potential and nitrate leaching. Agr. Ecosyst. Environ. 2015; 200:42–53.
- 59. Kim Y, Seo Y, Kraus D, Klatt S, Haas E, Tenhunen J, et al. Estimation and mitigation of N<sub>2</sub>O emission and nitrate leaching from intensive crop cultivation in the Haean catchment, South Korea. Sci. Total Environ. 2015; 529:40–53. doi: <u>10.1016/j.scitotenv.2015.04.098</u> PMID: <u>26005748</u>
- Hartmann TE, Yue S, Schulz R, Chen X, Zhang F, Müller T. Nitrogen dynamics, apparent mineralization and balance calculations in a maize–wheat double cropping system of the North China Plain. Field Crop. Res. 2014; 160:22–30.
- Zhou M, Butterbach-Bahl K. Assessment of nitrate leaching loss on a yield-scaled basis from maize and wheat cropping systems. Plant Soil. 2014; 374:977–991.
- Fang Q, Ma L, Yu Q, Hu CS, Li XX, Malone RW, et al. Quantifying climate and management effects on regional crop yield and nitrogen leaching in the North China Plain. J. Environ. Qual. 2013; 42:1466– 1479. doi: <u>10.2134/jeq2013.03.0086</u> PMID: <u>24216424</u>
- Li Y, Liu H, Huang G, Zhang R, Yang H. Nitrate nitrogen accumulation and leaching pattern at a winter wheat: summer maize cropping field in the North China Plain. Environ. Earth Sci. 2016; 75:1–12.
- Zingore S, Delve RJ, Nyamangara J, Giller KE. Multiple benefits of manure: The key to maintenance of soil fertility and restoration of depleted sandy soils on African smallholder farms. Nutr. Cycl. Agroecosys. 2008; 80:267–282.
- Chilundo M, Joel A, Wesström I, Brito R, Messing I. Effects of reduced irrigation dose and slow release fertiliser on nitrogen use efficiency and crop yield in a semi-arid loamy sand. Agr. Water Manage. 2016; 168:68–77.
- Sieling K, Ni K, Kage H. Application of pig slurry-first year and residual effects on yield and N balance. Eur. J. Agron. 2014; 59:13–21.
- 67. Zhao W, Liang B, Yang X, Zhou J. Fate of residual 15N-labeled fertilizer in dryland farming systems on soils of contrasting fertility. Soil Sci. Plant Nutr. 2015; 61:846–855.
- Li R, Hou X, Jia Z, Han Q, Ren X, Yang B. Effects on soil temperature, moisture, and maize yield of cultivation with ridge and furrow mulching in the rainfed area of the Loess Plateau, China. Agr. Water Manage. 2013; 116:101–109.
- Li X, Gong J, Gao Q, Li F. Incorporation of ridge and furrow method of rainfall harvesting with mulching for crop production under semiarid conditions. Agr. Water Manage. 2001; 50:173–183.