

## 

**Citation:** Gong W, Wei X, Liang Y, Zou G, Hu R, Deng S, et al. (2016) Urban and Rural Differences of Acute Cardiovascular Disease Events: A Study from the Population-Based Real-Time Surveillance System in Zhejiang, China in 2012. PLoS ONE 11 (11): e0165647. doi:10.1371/journal. pone.0165647

**Editor:** Harry Zhang, Old Dominion University, UNITED STATES

Received: February 16, 2016

Accepted: October 14, 2016

Published: November 1, 2016

**Copyright:** © 2016 Gong et al. This is an open access article distributed under the terms of the Creative Commons Attribution License, which permits unrestricted use, distribution, and reproduction in any medium, provided the original author and source are credited.

Data Availability Statement: The aggregated data within this manuscript can be shared publicly. However, due to ethical requirements of the Zhejiang Centre for Disease Control and Prevention, we cannot share the complete dataset. This data will only be shared based on reasonable requests to Ethics Committee of the Zhejiang CDC, and after receiving the consent from local Health Authority. For access to the data, please contact Dr. Weiwei Gong, at wwgong@cdc.zj.cn. **RESEARCH ARTICLE** 

# Urban and Rural Differences of Acute Cardiovascular Disease Events: A Study from the Population-Based Real-Time Surveillance System in Zhejiang, China in 2012

Weiwei Gong<sup>1</sup><sup>©</sup>, Xiaolin Wei<sup>2</sup><sup>©</sup>, Yujia Liang<sup>3</sup>, Guanyang Zou<sup>3</sup>, Ruying Hu<sup>1</sup>, Simin Deng<sup>3</sup>, Zhitong Zhang<sup>3</sup>, Jing Pan<sup>1</sup>, Bernard C. K. Choi<sup>2</sup>, Min Yu<sup>1</sup>\*

1 Zhejiang Centre for Disease Control and Prevention, Hangzhou, Zhejiang, China, 2 Division of Clinical Public Health and Institute of Health Policy, Management and Evaluation, Dalla Lana School of Public Health, University of Toronto, Toronto, Ontario, Canada, 3 China Global Health Research and Development, Shenzhen, China

 $\ensuremath{\mathfrak{O}}$  These authors contributed equally to this work.

\* myu@cdc.zj.com

## Abstract

Zhejiang province, China, has implemented a population based, real-time surveillance system that tracks acute cardiovascular diseases (CVDs) events since 2001. This study aimed to describe the system and report CVD incidence, mortality and case-fatality between urban and rural areas in Zhejiang in 2012. The surveillance system employs a stratified random sampling method covering all permanent residents of 30 counties/districts in Zhejiang. Acute CVD events such as coronary heart disease (CHD) and stroke were defined, registered and reviewed based on the adapted MONICA (Monitoring Trends and Determinants in Cardiovascular Disease) definitions. Data were collected from health facilities, vital registries, supplementary surveys, and additional investigations, and were checked for data quality before input in the system. We calculated the rates and compared them by gender, age and region. In 2012, the incidence, mortality and case-fatality of total acute CVD events were 367.0 (CHD 59.1, stroke 307.9), 127.1 (CHD 43.3, stroke 83.8) per 100,000 and 34.6% (CHD 73.2%, stroke 27.2%), respectively. Compared with rural areas, urban areas reported higher incidence and mortality but lower case-fatality rates for CHD (P<0.001), while lower incidence but higher mortality and case-fatality rates for stroke (P<0.001). We found significant differences on CHD and stroke epidemics between urban and rural areas in Zhejiang. Special attentions need to be given to stroke control, especially in rural areas.

### Introduction

Cardiovascular diseases (CVDs), mainly consisting of coronary heart disease (CHD) and stroke, are the number one killer in China [1]. While most western countries have witnessed a

PLOS ONE

**Funding:** The authors received no specific funding for this work.

**Competing Interests:** The authors have declared that no competing interests exist.

gradual decline of the CVD epidemic in the past decades [2–4], China has facing an unprecedented increase since 1990 due to its rapid economic development and associated changes in lifestyles [1, 5, 6]. By 2008, the prevalence rates of CHD and stroke in China had reached 77 and 97 per 10,000, respectively [7]. It is estimated that China will have an additional 21 million CVD cases by 2030 [8]. There is an urgent need to establish a population based real-time surveillance system that enables a systematic and continuous collection of data on CVD cases to monitor the progress of the epidemic [9]. A well-functioning surveillance system also provides evidence-based information to health policy-makers [10]. However, developing countries normally lack the resources and capacity to implement such a sophisticated system for CVD surveillance [11]. The Monitoring Trends and Determinants in Cardiovascular Disease (MON-ICA) project was established by the World Health Organization (WHO) in 1980s. But it only covered a small proportion of the population in developing countries. China set up the National Stroke Registry in 2007 [12] and subsequently the Acute Myocardial Infarction Registry in 2013 [13]. However, both systems were hospital-based, only tracked cases for a short period, and covered a relatively small population.

Zhejiang is a populous and relatively affluent province located in the eastern China. The province has set up an Internet-based Comprehensive Chronic Disease Surveillance System (ICDSS) in 2001 for non-communicable diseases, including CVDs. The ICDSS covers a representative sample of 16.7 million residents (or 35% of the total population) in the province [14]. It operates based on an adapted framework of the MONICA project. The surveillance system creates a pool that linking databases from different sources to comprehensively investigate the epidemic of acute CVD events in the province. Using data collected from ICDSS, the study aimed to investigate the incidence, mortality and case-fatality of acute CVD events in Zhejiang in 2012, and in particular to examine the urban-rural differences.

#### **Materials and Methods**

#### **Research Setting**

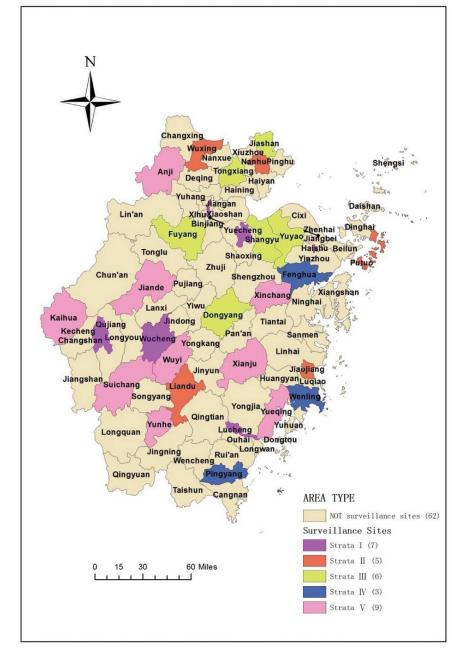
In 2012, Zhejiang had 47 million permanent residents. It had a per capita gross domestic product (GDP) of US\$10,100, which was above China's national average of US\$6,100. Life expectancy in Zhejiang was 77.6 years. CVD was the leading cause of death, accounting for 25.3% of total mortalities in 2012 [15].

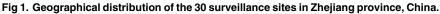
#### Sampling

A stratified random sampling method was employed in the ICDSS covering 30 of the 90 counties/districts in Zhejiang [14]. First, five clusters were constructed through K-means clustering based on component scores of social development in a principal component analysis, which categorized all of Zhejiang's 63 rural counties in three clusters and its 28 urban districts in two clusters. A sample size of 30 counties was estimated to give a standard error of 1% with a coefficient of variation of 5%. Second, 18 rural counties and 12 urban districts were randomly selected from the five clusters as surveillance sites [14]. The clusters distributed evenly across the province (Fig 1). All permanent residents in the selected counties or districts were included in the surveillance system.

#### Acute CVD events registration and data quality assurance

In general, the surveillance system collected acute CVD events from three sources: 1) health care facility reports; 2) death certificate reviews; and 3) supplementary surveys. The majority of events were reported by clinical doctors from healthcare facilities, including hospitals and





doi:10.1371/journal.pone.0165647.g001

primary care facilities. Hospital-reported cases were identified through a combination of 'hot pursuit' (prospective follow-up on admission) and 'cold pursuit' (retrospective record analysis after discharge). Primary care doctors based in community health centres or township hospitals also reported cases identified during their consultations with patients. Staff in the Centres for Disease Control and Prevention (CDCs) reviewed death certificates to identify any underreported fatal acute CVD events. In addition, additional investigations were conducted during the annual health examinations that are provided freely to elderly residents in primary care facilities [16].

PLOS ONE

A strict registration and validation procedure was undertaken once an acute CVD event was detected. First, the public health department of the health care facility reviewed CVD reports submitted by clinical doctors before registering them in the system. Second, all reported new acute CVD events were reviewed and verified by staff in the CDCs from the county to the provincial level. Only when a reported event met the standards, would the CDC staff verify, register and refer it to the next level. After an acute CVD event was registered at the county level, the primary care facility, whose catchment area covers the case, was responsible to validate the event through home visits. Regular training on ICDSS operational guidelines was provided to health care workers for supervision of acute CVD events reported in their facilities. Fig 2 illustrates how the system operates.

#### Diagnostic categories and registration

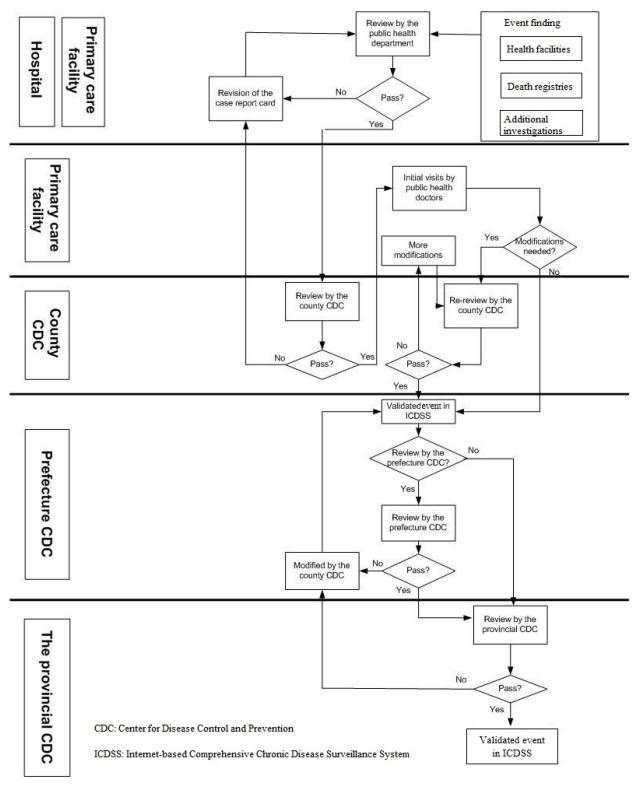
Adapted MONICA definitions of acute CVD events were employed to categorize subtypes of CHD and stroke in ICDSS. CHD consists of three subtypes: 1) acute myocardial infarction (AMI, code I21 I22 in the 10th revision of the International Statistical Classification of Diseases and Related Health Problems [ICD-10], as in MONICA diagnostic category 1 and 2); 2) ischaemic cardiac arrest (ICD code I46, MONICA categories 1, 2 and 3); and 3) unclassifiable deaths (ICD code I24/I25, MONICA category 9) [17]. As MONICA standards for stroke diagnosis offer little pathological information, stroke events in this study were classified according to ICD-10 codes: haemorrhagic stroke (consisting of subarachnoid haemorrhage [I60] and intracerebral haemorrhage [I61]), ischaemic stroke/infarction (I63, consisting of thrombosis and embolism) and unclassifiable stroke (ICD code I64, MONICA category 9) [18]. In general, this classification scheme was consistent with MONICA definitions as both haemorrhagic and ischaemic stroke fell under the MONICA category of 'definite stroke'. Other demographic information (name, gender, date of birth, and residency status), diagnostic results (including electrocardiogram, computerized tomography, magnetic resonance imaging, coronary angiography, and etc.) and medical history (including hypertension, diabetes, hyperlipidemia, and etc.) were also recorded.

#### Data collection and statistical analysis

Data were extracted from the ICDSS server in the Zhejiang Center for Disease Control and Prevention. We conducted the surveillance of CHD and stroke by calculating their incidence, mortality and case-fatality rates. Incidence is defined as the number of new disease events, both first and recurrent, that occur within a year per 100,000 population at risk of developing the disease. Mortality is defined as the number of all fatal acute events within a year per 100,000 population. Case-fatality is the proportion of fatal events within 28 days of onset in all CVD incident events, including both first and recurrent ones [19]. We employed direct age-standardization in estimating incidence, mortality and case-fatality rates. ICDSS did not collect other population information regarding ethnicity, education and household income, so we were not able to adjust for these factors. To ensure comparability of our estimates, the WHO standard population (2001–2025) [20] was adopted as the reference population. We calculated both crude and standardized rates by age, gender and areas, and compared both crude and standardized rates using SAS 9.4 (NC, USA). The main analysis was to examine the ruralurban difference of CVD rates in terms of gender and age.

#### Ethic statement

Ethical approval was obtained from the Ethics Committee of the Zhejiang Centre for Disease Control and Prevention. Written informed consent was not obtained from patients or patient





doi:10.1371/journal.pone.0165647.g002

relatives. All patient information was anonymized prior to analysis. Access to the ICDSS database was approved by Zhejiang Centre for Disease Control and Prevention.

#### Results

A total of 16.7 million people (35% of the total population in the province) were monitored in the surveillance sites. The population under surveillance had similar demographic distributions to the provincial population (Table 1). The distribution of gender, residence and age were similar (p>0.05) in the surveillance population compared with provincial or national population.

In 2012, 61,279 acute CVD events were reported, including 9,866 (16%) CHD events and 51,413 (84%) stroke events (Table 2). Acute myocardial infarction, accounting for 56.8% of CHDs, and ischaemic stroke, accounting for 74.2% of strokes, were the two dominant subtypes. In addition, acute myocardial infarction was the most commonly reported CHD among all age groups, while the proportion of ischamemic stroke was higher than haemorrhagic stroke among those older than 35 years.

The incidence, mortality and case-fatality rates of all acute CVD events were respectively 367.0 and 127.1 per 100,000, and 34.6% (Table 3). CHD had an incidence of 59.1 per 100,000, a mortality rate of 43.3 per 100,000 and a case-fatality rate of 73.2%. Regarding stroke, we observed the incidence of 307.9, mortality of 83.8 per 100,000, and a case-fatality rate of 27.2%. Compared with females, males had higher incidence and mortality, but slightly lower case-fatality rates for CHD, stroke and total acute CVD events (p<0.001). Compared with their rural peers, urban residents reported higher CHD incidence and mortality, but lower case-fatality rates (p<0.001). Regarding stroke and total acute CVD, urban residents reported lower incidence, but higher mortality and case-fatality rates than rural residents (p<0.001). Incidence and mortality of acute CVD events increased as age advanced.

Table 4 shows that age and gender distributed evenly between the urban and rural areas in Zhejiang (p>0.05). No significant differences regarding all the rates were found between urban and rural areas among those aged below 35 years old (Table 5). For those aged 35 years and older, urban residents had higher CHD incidence, but lower stroke incidence (P<0.001)

	Surveillance Sites	Zhejiang	China	
Gender <sup>a</sup>				
Male	8.5 (50.9%)	24.0 (50.7%)	693.2 (51.2%)	
Female	8.2 (49.1%)	23.3 (49.3%)	660.8 (48.8%)	
Residence <sup>a</sup> §				
Urban	5.9 (35.3%)	15.5 (32.8%)	403.2 (29.8%)	
Rural	10.8 (64.7%)	31.8 (67.2%)	950.8 (70.2%)	
Age groups <sup>a</sup>				
<35 years	7.1 (42.5%)	19.0 (40.2%)	643.1 (47.5%)	
35–64	7.7 (46.1%)	23.6 (49.9%)	583.6 (43.1%)	
> = 65 years	1.9 (11.4%)	4.7 (9.9%)	127.3 (9.40%)	
Total	16.7 (100.0%)	47.3 (100.0%)	1354 (100.0%)	

Table 1. Populations (in millions) and percentage distribution by demographic characteristics in the surveillance sites, compared with two refer-
ence populations Zhejiang province and China, 2012.

<sup>a</sup> Pearson chi-square test was used to compare the population of surveillance sites with the total population of Zhejiang, and China respectively regarding gender, residence status and age. No significant difference was found (p>0.05).

<sup>§</sup>Only participants living in the urban districts of prefectures were registered as urban residents; participants living in rural counties, towns and villages were registered as rural residents.

doi:10.1371/journal.pone.0165647.t001



	Acute cardiovascular diseases		Coronary he	oronary heart disease			Stroke					
	Total number of acute cardiovascular diseases	Total number of coronary heart disease	Acute myocardial infarction (%)	Ischaemic cardiac arrest (%)	Unclassified death (%)	Total number of stroke	Haemorrhagic stroke (%)	Ischaemic stroke (%)	Unclassifiable stroke (%)			
Gender												
Male	34053	5673	61.9	6.0	32.1	28380	24.0	72.6	3.4			
Female	27226	4193	50.1	4.5	45.4	23033	20.0	76.2	3.8			
Residence												
Urban	20524	4339	62.2	5.0	32.8	16185	24.5	70.8	4.7			
Rural	40755	5527	52.6	5.7	41.7	35228	21.1	75.8	3.1			
Age group												
<35	401	94	56.4	33.0	10.6	307	60.0	37.8	2.3			
35–64	15994	1896	78.4	7.8	13.8	14098	29.4	68.0	2.6			
> = 65	44884	7876	51.6	4.5	43.9	37008	19.1	76.9	4.0			
Total	61279	9866	56.8	5.4	37.8	51413	22.2	74.2	3.6			

Table 2. Total number and proportion (%) of acute cardiovascular disease subtypes by gender, residence and age groups in Zhejiang, China, 2012.

doi:10.1371/journal.pone.0165647.t002

compared with rural residents. In addition, urban residents reported higher mortality for CHD and stroke than rural residents (P<0.001). However, rural residents had higher case-fatality rates on CHD compared with urban peers (P<0.01).

#### Discussion

To our knowledge, this is the first study in China reporting population-based, real-time surveillance data on acute CVD events. ICDSS achieved a high level of completeness in reporting as the surveillance system obtained data directly from various sources. It also maintained a high level of validity and accuracy through ongoing and systematic quality assurance measures conducted in hospitals and CDCs. The procedures of ICDSS is similar to that of the US National Cardiovascular Disease Surveillance System [11] and the Cardio-cerebrovascular Disease Registration System in Takashima county, Japan [21].

The incidence, mortality and case-fatality rates of total acute CVD events were respectively 367.0 (CHD 59.1, stroke 307.9), 127.1 per 100,000 (CHD 43.3, stroke 83.8) and 34.6% (CHD 73.2%, stroke 27.2%) in Zhejiang in 2012. Mortality of CHD and stroke in Zhejiang are lower than China's estimated national average (CHD, urban 86.3, rural 69.2 per 100,000; stroke, urban 125.1, rural 145.7 per 100,000) [7]. China does not have available data on national CVD incidence to be compared with [5]. The National CDC has started collecting CVD incidents from 302 counties since 2014, but robust data can only be reported after the system has been operated after several years. At the regional level, stroke incidence in our study was lower than that reported in the northeast provinces (i.e., 486 per 100,000) [22]. Our results were consistent with other studies that reported lower CVD incidence in south compared with the north in China [7, 19, 23]. These regional divergences may be related to China's huge north-south variations in environmental, socioeconomic and behavioral factors. Zhejiang's case-fatality rates of CHD and stroke were higher than urban districts of Beijing (53.6% and 17.3%) [24, 25].

Zhejiang had lower mortality for CHD but higher mortality for stroke compared with US and UK populations (standardized mortality rate of CHD: US 80.5, UK 68.8 per 100,000;

	All acute cardiov	All acute cardiovascular diseases		Coronary heart disease	isease		Stroke		
	Crude and (standardized) incidence	Crude and (standardized) mortality	Crude and (standardized) case-fatality rate	Crude and (standardized) incidence	Crude and (standardized) mortality	Crude and (standardized) case-fatality rate	Crude and (standardized) incidence	Crude and (standardized) mortality	Crude and (standardized) case-fatality rate
Gender <sup>a</sup>									
Male	403.1 *** (290.9***)	134.2*** (97.3***)	33.30%*** (23.0%*)	67.1*** (49.0***)	45.5*** (33.3***)	67.8%*** (53.3%)	336.0*** (241.9***)	88.7*** (64.0***)	26.4%*** (13.4%)
Female	329.9 (213.2)	119.7 (70.8)	36.28% (16.5%)	50.9 (30.6)	41.7 (24.0)	80.5% (50.0%)	279.1 (182.6)	78.7 (46.8)	28.2% (12.0%)
Residence									
Urban	349.5*** (232.9***)	138.6*** (88.5***)	39.67%*** (19.6%)	73.9*** (48.2***)	50.9*** (32.5***)	68.8%*** (48.2%)	275.6*** (184.7***)	87.7*** (56.0)	31.8%*** (12.0%)
Rural	376.5 (260.5)	120.8 (80.8)	32.08% (21.7%)	51.1 (34.7)	39.1 (26.3)	76.6% (55.4%)	325.4 (225.8)	81.6 (54.5)	25.1% (13.4%)
Age group									
<35	5.7	1.1	20.4%	1.3	0.7	52.1%	4.3	0.5	10.7%
35-64	206.8	34.9	16.9%	24.5	12.5	51.2%	182.3	22.4	12.2%
> = 65	2367.7	972.5	41.1%	415.4	327.4	78.8%	1952.2	645.0	33.0%
Total	367.0 (250.8)	127.1 (83.7)	34.6% (20.2%)	59.1 (39.6)	43.3 (28.5)	73.2% (42.8%)	307.9 (211.2)	83.8 (55.1)	27.2% (14.3%)

PLOS ONE | DOI:10.1371/journal.pone.0165647 November 1, 2016

Table 3. Crude and standardized† incidence (/100,000/year), mortality (/100,000/year) and case-fatality rates (%) of acute cardiovascular diseases by gender, residence and age groups in Zhejiang, China, 2012.

\*\*\*P<0.001;

\* P<0.05

Standardized using the WHO Standard Population (2000–2025).

<sup>a</sup> z test applied to examine differences in regarding incidence, mortality and case-facility between genders, as well as between residence status.

doi:10.1371/journal.pone.0165647.t003

	Urban	Rural	Total
Total population	5.9	10.8	16.7
Age group, n (%) <sup>a</sup>			
<35 years	2.5 (42.4)	4.6 (42.6)	7.1 (42.5)
35–64	2.7 (45.8)	5.0 (46.3)	7.7 (46.1)
> = 65 years	0.7 (11.9)	1.2 (11.1)	1.9 (11.4)
Gender, n (%) <sup>a</sup>			
Male	3.0 (50.8)	5.5 (50.9)	8.5 (50.9)
Female	2.9 (49.2)	5.3 (49.1)	8.2 (49.1)

<sup>a</sup> Pearson chi-square test was used to compare the population of urban areas with rural areas regarding age and gender. No significant difference was found (p>0.05).

doi:10.1371/journal.pone.0165647.t004

stroke: US 25.4, UK 36.9 per 100,000) [2]. In addition, Zhejiang had lower incidence for CHD [26, 27], but higher incidence for stroke [28, 29] compared with UK and US. One plausible explanation may be that compared with western countries, China had lower prevalence of blood lipid abnormalities [30], the most important risk factors for CHD [31–33]. On the other hand, China had higher hypertension prevalence [22, 34], and higher smoking rates [35–37]. The case-fatality rates of CHD and stroke were higher in Zhejiang than those of western countries [34, 38]. This may be explained by China's lack of stroke first-aid services, timely access to hospitals and adequate health insurance coverage for emergencies and inpatient services [16, 39].

In Zhejiang, CHD incidence and mortality were higher in urban areas than rural areas, which is probably due to the relatively higher prevalence of lipid abnormalities in urban areas [7]. We found that those aged 65 years or older presented the largest difference regarding CHD

	Male						Female						
	Crude incidence		Crude mortality		Crude Case-fatality rate		Crude incidence		Crude mortality		Crude Case-fatality rate		
Age group	CHD†	Stroke	CHD	Stroke	CHD	Stroke	CHD	Stroke	CHD	Stroke	CHD	Stroke	
<35 <sup>a</sup>													
Urban	2.3	6.0	1.0	0.5	44.8%	9.2%	0.3	3.2	0.2	0.2	50.0% <sup>b</sup>	7.5%	
Rural	1.9	5.3	1.2	0.6	60.9%	11.2%	0.7	3.0	0.3	0.4	40.0%	13.6%	
35–64 <sup>a</sup>													
Urban	45.8 ***	197.9 ***	19.7	29.5	42.9% ***	14.9%	14.7 ***	109.7 ***	7.6	13.0	51.8% **	11.8% ***	
Rural	32.8	224.5	17.5	31.0	53.3%	13.8%	9.7	169.9	6.2	14.7	64.3%	8.6%	
>=65 <sup>a</sup>													
Urban	560.0 ***	1947.8 ***	392.6 ***	683.0	70.1% ***	35.1% ***	475.0 ***	1588.6 ***	379.4 ***	670.6 ***	79.9% ***	42.2% ***	
Rural	385.4	2246.6	301.9	678.3	78.3%	30.2%	335.0	1874.9	288.7	578.9	86.1%	30.9%	

Table 5. Difference in urban and rural residence in crude incidence (/100,000/year), mortality (/100,000/year) and case-fatality rates (%) by age, gender for acute cardiovascular disease subtypes in Zhejiang, China, 2012.

\*\* p<0.01;

\*\*\* p<0.001.

<sup>†</sup> CHD, coronary heart disease.

<sup>a</sup> z tests applied to examine differences in regarding incidence, mortality and case-facility between genders, as well as between residence status.

<sup>b</sup> 2×2 table exact test.

doi:10.1371/journal.pone.0165647.t005

incidence and mortality between urban and rural areas. Currently in China, lipid profile examination is provided free for rural areas, but not for urban areas [40]. Our study suggested including lipid profile in the annual physical examination for urban residents. On the other hand, we found urban areas had a significantly lower CHD case-fatality rate than rural areas. In addition, we also found urban residents had lower stroke incidence, which echoed other studies [7, 41]. This may be due to a higher prevalence of hypertension and smoking in rural areas [42–45]. Furthermore, we found that the largest differences were found among the elderly. All these results implied that stroke prevention and management in rural areas was even more urgently needed compared with rural areas. Further research will be needed to explore why in our study the stroke fatality in the urban area was higher than that in the rural areas in Zhejiang, as other studies report otherwise in both China and elsewhere [7, 41, 46].

#### Limitations

The study had several limitations. First, this study only included cross-sectional findings on acute CVD events in 2012. Further research on the temporal trend of the patterns of acute CVD over a long period will provide better evidence regarding epidemic change and policy implications. Second, as China displays a huge geographical diversity in CVD epidemiological characteristics, our findings based on one province may not be generalizable to the entire nation. Third, our urban-rural classification was based on the nature of the clusters, and not the household registration status of individuals in the clusters. This may introduce some misclassification errors, although our methods were consistent with definitions of the Sino-MON-ICA project [19] and the national myocardial infarction registry [13].

#### Conclusions

Based on a relatively complete and reliable CVD surveillance system, we found that incidence and mortality of acute CVD were lower in Zhejiang province compared with the national average. Within the province, we found a significant urban and rural difference. Special attentions need to be given to stroke control, especially in rural areas.

#### Acknowledgments

The authors would like to thank the county and municipality CDC, hospitals and health care facilities in Zhejiang who reported and quality checked the cardiovascular events. We also thank Nilam Ashra-McGrath for editorial support. This study obtained data-analysis guidance from COMDIS-HSD, a research consortium funded by UK aid from the UK government: however, the views expressed do not necessarily reflect the UK government's official policies.

#### **Author Contributions**

Conceptualization: XLW WWG MY. Data curation: WWG RYH JP MY. Formal analysis: YJL SMD ZTZ. Funding acquisition: MY XLW. Investigation: WWG RYH JP MY. Methodology: XLW WWG YJL GYZ ZTZ. Project administration: MY. Resources: XLW MY.

Software: YJL SMD ZTZ.

Supervision: MY.

Validation: BCC.

Visualization: YJL.

Writing - original draft: XLW WWG YJL GYZ ZTZ.

Writing - review & editing: BCC.

#### References

- Yang G, Wang Y, Zeng Y, Gao GF, Liang X, Zhou M, et al. Rapid health transition in China, 1990– 2010: findings from the Global Burden of Disease Study 2010. The lancet. 2013; 381(9882):1987– 2015.
- 2. Mendis S, Puska P, Norrving B. Global atlas on cardiovascular disease prevention and control: World Health Organization; 2011.
- Moran AE, Forouzanfar MH, Roth G, Mensah G, Ezzati M, Murray CJ, et al. Temporal trends in ischemic heart disease mortality in 21 world regions, 1980–2010: The Global Burden of Disease 2010 Study. Circulation. 2014:CIRCULATIONAHA. 113.004042.
- Feigin VL, Forouzanfar MH, Krishnamurthi R, Mensah GA, Connor M, Bennett DA, et al. Global and regional burden of stroke during 1990–2010: findings from the Global Burden of Disease Study 2010. The Lancet. 2014; 383(9913):245–55.
- 5. Zhang X, Lu Z, Liu L. Coronary heart disease in China. Heart. 2008; 94(9):1126–31. doi: 10.1136/hrt. 2007.132423 PMID: 18703693
- Liu M, Wu B, Wang W-Z, Lee L-M, Zhang S-H, Kong L-Z. Stroke in China: epidemiology, prevention, and management strategies. The Lancet Neurology. 2007; 6(5):456–64. doi: 10.1016/S1474-4422(07) 70004-2 PMID: 17434100
- Diseases CNCfC. Report on cardiovascular diseases in China: 2012 Beijing: Encyclopedia of China Publishing House; 2012. Available: http://www.nccd.org.cn/UploadFile/201504/ 20150422163538110110.pdf. Accessed 4 July 2015.
- Moran A, Gu D, Zhao D, Coxson P, Wang YC, Chen C-S, et al. Future Cardiovascular Disease in China Markov Model and Risk Factor Scenario Projections From the Coronary Heart Disease Policy Model–China. Circulation: Cardiovascular Quality and Outcomes. 2010; 3(3):243–52.
- Giampaoli S, Hammar N, Adany R, De Peretti C. Population-based register of stroke: manual of operations. European journal of cardiovascular prevention and rehabilitation: official journal of the European Society of Cardiology, Working Groups on Epidemiology & Prevention and Cardiac Rehabilitation and Exercise Physiology. 2007; 14 Suppl 3:S23–41. Epub 2008/02/07. doi: 10.1097/01.hjr.0000277987. 10473.6f PMID: 18091133.
- Wegner M, Roban A, Remington P. Chronic disease surveillance. In: Remington P, Brownson R, Wegner M, editors. Chronic Disease Epidemiology and Control. 3rd ed. Washington DC, US: APHA Press; 2010. p. 95–115.
- 11. Barrett-Connor E, Ayanian JZ, Brown ER, Coultas DB, Francis CK, Goldberg RJ, et al. A Nationwide Framework for Surveillance of Cardiovascular and Chronic Lung Diseases. 2011.
- 12. Wang Y, Cui L, Ji X, Dong Q, Zeng J, Wang Y, et al. The China National Stroke Registry for patients with acute cerebrovascular events: design, rationale, and baseline patient characteristics. International Journal of Stroke. 2011; 6(4):355–61. doi: 10.1111/j.1747-4949.2011.00584.x PMID: 21609414
- Xu H, Li W, Yang J, Wiviott SD, Sabatine MS, Peterson ED, et al. The China Acute Myocardial Infarction (CAMI) Registry: A National Long-term Registry-Research-Education Integrated Platform for Exploring Acute Myocardial Infarction in China. American Heart Journal. 2015.
- Yu M, Zhao HJ, Rao KQ. Selection of public health surveillance sample for Zhejiang province. Chinese J Health Statistics. 2002; 19(3):151–4.
- 15. Statistics ZPBo. Statistical Yearbook of Zhejiang [web]. Hangzhou2013. Beijing: China Statistics Press. Available: http://www.zj.stats.gov.cn/tjsj/tjnj/DesktopModules/Reports/10.浙江统计年鉴2013/ indexch.htm

- 16. Wei X, Zou G, Gong W, Yin J, Yu Y, Walley J, et al. Cardiovascular disease risk reduction in rural China: a clustered randomized controlled trial in Zhejiang. Trials. 2013; 14(1):354.
- WHO. Part IV: event registration;section 1: coronary event registration data component. 1999. In: WHO MONICA manual. Geneva: World Health Organization. Available: http://www.thl.fi/publications/ monica/accqa/accqa.htm. Accessed 10 December 2014.
- WHO. Part IV: event registration; section 2: stroke event registration data component. 1999. In: WHO MONICA manual [Internet]. Geneva: World Health Organization. Available: <u>http://www.thl.fi/</u> publications/monica/strokega/strokega.htm. Accessed 27 April 2014.
- Wu Z, Yao C, Zhao D, Wu G, Wang W, Liu J, et al. Sino-MONICA project: a collaborative study on trends and determinants in cardiovascular diseases in China, Part i: morbidity and mortality monitoring. Circulation. 2001; 103(3):462–8. Epub 2001/02/07. PMID: 11157701.
- Ahmad OB, Boschi-Pinto C, Lopez AD, Murray CJ, Lozano R, Inoue M. Age standardization of rates: a new WHO standard: World Health Organization Geneva; 2001.
- Turin TC, Kita Y, Rumana N, Sugihara H, Morita Y, Tomioka N, et al. Registration and surveillance of acute myocardial infarction in Japan: monitoring an entire community by the Takashima AMI Registry: system and design. Circ J. 2007; 71(10):1617–21. Epub 2007/09/27. PMID: 17895561.
- Liu L, Wang D, Wong KL, Wang Y. Stroke and stroke care in China huge burden, significant workload, and a national priority. Stroke. 2011; 42(12):3651–4. doi: 10.1161/STROKEAHA.111.635755 PMID: 22052510
- Sun H, Zou X, Liu L. Epidemiological factors of stroke: a survey of the current status in china. Journal of stroke. 2013; 15(2):109–14. doi: 10.5853/jos.2013.15.2.109 PMID: 24324946
- Zhang L-F, Yang J, Hong Z, Yuan G-G, Zhou B-F, Zhao L-C, et al. Proportion of different subtypes of stroke in China. Stroke. 2003; 34(9):2091–6. doi: 10.1161/01.STR.0000087149.42294.8C PMID: 12907817
- WANG Xiao-ping WY-k, SHI Ying, et al.. The Epidemiologic Study of Case Fatality Rate of Acute Coronary Events from 1984 to 2000 in Zhongguancun Area. Chinese Primary Health Care 2007; 21(4).
- Allender S, Peto V, Scarborough P, Boxer A, Rayner M. Coronary heart disease statistics. England2012. Available: <u>https://www.bhf.org.uk/publications/statistics/coronary-heart-disease-statistics-2012</u>.
- Roger VL, Go AS, Lloyd-Jones DM, Benjamin EJ, Berry JD, Borden WB, et al. Heart disease and stroke statistics—2012 update a report from the American heart association. Circulation. 2012; 125(1): e2–e220. doi: 10.1161/CIR.0b013e31823ac046 PMID: 22179539
- Zhang Y, Chapman A-M, Plested M, Jackson D, Purroy F. The incidence, prevalence, and mortality of stroke in France, Germany, Italy, Spain, the UK, and the US: a literature review. Stroke research and treatment. 2012; 2012.
- Koton S, Schneider AL, Rosamond WD, Shahar E, Sang Y, Gottesman RF, et al. Stroke incidence and mortality trends in US communities, 1987 to 2011. JAMA. 2014; 312(3):259–68. doi: <u>10.1001/jama</u>. 2014.7692 PMID: 25027141
- Hata J, Kiyohara Y. Epidemiology of stroke and coronary artery disease in Asia. Circ J. 2013; 77 (8):1923–32. Epub 2013/07/12. PMID: 23842096.
- Yusuf S, Hawken S, Ôunpuu S, Dans T, Avezum A, Lanas F, et al. Effect of potentially modifiable risk factors associated with myocardial infarction in 52 countries (the INTERHEART study): case-control study. The Lancet. 2004; 364(9438):937–52.
- Ôunpuu S, Negassa A, Yusuf S. INTER-HEART: A global study of risk factors for acute myocardial infarction. American heart journal. 2001; 141(5):711–21. PMID: <u>11320357</u>
- Critchley J, Liu J, Zhao D, Wei W, Capewell S. Explaining the increase in coronary heart disease mortality in Beijing between 1984 and 1999. Circulation. 2004; 110(10):1236–44. doi: 10.1161/01.CIR. 0000140668.91896.AE PMID: 15337690
- Feigin VL, Lawes CM, Bennett DA, Barker-Collo SL, Parag V. Worldwide stroke incidence and early case fatality reported in 56 population-based studies: a systematic review. The Lancet Neurology. 2009; 8(4):355–69. doi: 10.1016/S1474-4422(09)70025-0 PMID: 19233729
- **35.** WHO. Tobacco use Data by country. Available: <a href="http://apps.who.int/gho/data/node.main.65">http://apps.who.int/gho/data/node.main.65</a>. Accessed 4 July 2015.
- 36. WHO. Raised blood pressure (SBP ≥ 140 OR DBP ≥ 90) Data by country [cited 2015 Jul 4]. Available from: http://apps.who.int/gho/data/node.main.A875?lang=en.
- Tsai C-F, Thomas B, Sudlow CL. Epidemiology of stroke and its subtypes in Chinese vs white populations A systematic review. Neurology. 2013; 81(3):264–72. doi: <u>10.1212/WNL.0b013e31829bfde3</u> PMID: 23858408

- OECD. In-hospital mortality following acute myocardial infarction. Health at a Glance 2011: OECD Indicators. 1 ed: OECD Publishing; 2011.
- Wu Y, Liu X, Li X, Li Y, Zhao L, Chen Z, et al. Estimation of 10-year risk of fatal and nonfatal ischemic cardiovascular diseases in Chinese adults. Circulation. 2006; 114(21):2217–25. PMID: <u>17088464</u>. doi: 10.1161/CIRCULATIONAHA.105.607499
- **40.** Wei X, Zou G, Yin J, Walley J, Zhou B, Yu Y, et al. Characteristics of high risk people with cardiovascular disease in Chinese rural areas: clinical indictors, disease patterns and drug treatment. PLOS ONE. 2013; 8(1):e54169. doi: 10.1371/journal.pone.0054169 PMID: 23349814
- Lloyd-Jones D, Adams R, Carnethon M, De Simone G, Ferguson TB, Flegal K, et al. Heart disease and stroke statistics—2009 update: a report from the American Heart Association Statistics Committee and Stroke Statistics Subcommittee. Circulation. 2009; 119(3):480–6. Epub 2009/01/28. doi: 10.1161/ circulationaha.108.191259 PMID: 19171871.
- 42. Wang J, An Z, Li B, Yang L, Tu J, Gu H, et al. Increasing stroke incidence and prevalence of risk factors in a low-income Chinese population. Neurology. 2015; 84(4):374–81. Epub 2014/12/30. doi: 10.1212/ wnl.00000000001175 PMID: 25540314.
- 43. Teo K, Chow CK, Vaz M, Rangarajan S, Yusuf S. The Prospective Urban Rural Epidemiology (PURE) study: examining the impact of societal influences on chronic noncommunicable diseases in low-, mid-dle-, and high-income countries. American heart journal. 2009; 158(1):1–7. e1. doi: <u>10.1016/j.ahj.</u> 2009.04.019 PMID: 19540385
- 44. Tang X, Yang J, Li W, Rangarajan S, Teo K, Liu L, et al. URBAN AND RURAL DIFFERENCES OF BLOOD PRESSURE AND HYPERTENSION CONTROL IN CHINESE COMMUNITIES: PURE CHINA STUDY. Journal of the American College of Cardiology. 2013; 61(10\_S).
- 45. Chow CK, Teo KK, Rangarajan S, Islam S, Gupta R, Avezum A, et al. Prevalence, awareness, treatment, and control of hypertension in rural and urban communities in high-, middle-, and low-income countries. Jama. 2013; 310(9):959–68. doi: 10.1001/jama.2013.184182 PMID: 24002282
- 46. Teo K, Lear S, Islam S, Mony P, Dehghan M, Li W, et al. Prevalence of a healthy lifestyle among individuals with cardiovascular disease in high-, middle-and low-income countries: the Prospective Urban Rural Epidemiology (PURE) study. JAMA. 2013; 309(15):1613–21. doi: 10.1001/jama.2013.3519 PMID: 23592106