PNNL-19557



Prepared for the U.S. Department of Energy under Contract DE-AC05-76RL01830

CO₂-driven Enhanced Oil Recovery as a Stepping Stone to What?

JJ Dooley RT Dahowski CL Davidson

July 2010



Proudly Operated by Battelle Since 1965

DISCLAIMER

This report was prepared as an account of work sponsored by an agency of the United States Government. Neither the United States Government nor any agency thereof, nor Battelle Memorial Institute, nor any of their employees, makes any warranty, express or implied, or assumes any legal liability or responsibility for the accuracy, completeness, or usefulness of any information, apparatus, product, or process disclosed, or represents that its use would not infringe privately owned rights. Reference herein to any specific commercial product, process, or service by trade name, trademark, manufacturer, or otherwise does not necessarily constitute or imply its endorsement, recommendation, or favoring by the United States Government or any agency thereof, or Battelle Memorial Institute. The views and opinions of authors expressed herein do not necessarily state or reflect those of the United States Government or any agency thereof.

PACIFIC NORTHWEST NATIONAL LABORATORY

operated by BATTELLE

for the

UNITED STATES DEPARTMENT OF ENERGY

under Contract DE-AC05-76RL01830

Printed in the United States of America

Available to DOE and DOE contractors from the Office of Scientific and Technical Information, P.O. Box 62, Oak Ridge, TN 37831-0062; ph: (865) 576-8401 fax: (865) 576-5728 email: reports@adonis.osti.gov

Available to the public from the National Technical Information Service, U.S. Department of Commerce, 5285 Port Royal Rd., Springfield, VA 22161 ph: (800) 553-6847

fax: (703) 605-6900 email: orders@ntis.fedworld.gov online ordering: http://www.ntis.gov/ordering.htm **ABSTRACT**: This paper draws heavily on the authors' previously published research to explore the extent to which near term carbon dioxide-driven enhanced oil recovery (CO₂-EOR) can be "a stepping stone to a long term sequestration program of a scale to be material in climate change risk mitigation." The paper examines the historical evolution of CO₂-EOR in the United States and concludes that estimates of the cost of CO₂-EOR production or the extent of CO₂ pipeline networks based upon this energy security-driven promotion of CO₂-EOR do not provide a robust platform for spurring the commercial deployment of carbon dioxide capture and storage technologies (CCS) as a means of reducing greenhouse gas emissions. The paper notes that the evolving regulatory framework for CCS makes a clear distinction between CO₂-EOR and CCS and the authors examine arguments in the technical literature about the ability for CO₂-EOR to generate offsetting revenue to accelerate the commercial deployment of CCS systems in the electric power and industrial sectors of the economy. The authors conclude that the past 35 years of CO₂-EOR in the U.S. have been important for boosting domestic oil production and delivering proven system components for future CCS systems. However, though there is no reason to suggest that CO₂-EOR will cease to deliver these benefits, there is also little to suggest that CO₂-EOR is a necessary or significantly beneficial step towards the commercial deployment of CCS as a means of addressing climate change.

KEY WORDS: carbon dioxide capture and storage; geologic CO₂ storage; CO₂-driven enhanced oil recovery; climate change; greenhouse gas emissions mitigation

1. Introduction

This paper explores the extent to which near term carbon dioxide-driven enhanced oil recovery (CO₂-EOR) can be "a stepping stone to a long term sequestration program of a scale to be material in climate change risk mitigation." This paper will draw heavily upon our previously published research and our conclusion that, "The greatest impact associated with CO₂ storage in value-added reservoirs may be derived from their ability to produce more domestic oil and gas, rather than their limited ability to fundamentally lower the cost of employing CCS [carbon dioxide capture and storage] as a means of addressing climate change (Dooley et al., 2007)." CO₂-EOR indeed offers benefits to the body of knowledge needed to implement CCS, including useful experience in handling and injecting CO₂, but CO₂-EOR, as commonly practiced today, does not constitute CCS and it does not necessarily represent a fundamental step towards the development of a long-term, commercial scale geologic sequestration industry. This appraisal stands in stark contrast to statements encountered in the literature regarding the singular importance of CO₂-EOR in stimulating the early market for CCS technologies, including:

- Enhancing U.S. energy security (ARI, 2010; SSEB, 2006; Steelman and Tonachel 2010)
- Stimulating economic development and employment growth (Task Force on Strategic Unconventional Fuels, 2007; ARI, 2010; SSEB, 2006; Steelman and Tonachel 2010)
- Delivering non-climate environmental protection benefits (ARI, 2010; Steelman and Tonachel 2010)
- Lowering the cost of deploying CCS for large stationary point sources like fossil fired power plants (ARI, 2010; CCAP, 2004; Fernando et al., 2008); and
- Accelerating the deployment of the "essential" backbone for a national CO₂ pipeline network that would be used by later CCS adopters (ARI, 2010; ICF, 2009; Kelliher, 2008).

Though it runs contrary to conventional wisdom regarding the foundational nature of CO₂-EOR for commercial scale CCS deployment, our research suggests that CO₂-EOR is dissimilar enough from true commercial-scale CCS – in the vast majority of configurations likely to deploy – that it is unlikely to significantly accelerate large scale adoption of the technology. Additionally, past experience with CO₂-EOR operations and the incentives that have driven the development of the industry over the past four decades do not directly translate to form a robust basis for informing public policy or investment in a world defined by stringent and mandatory greenhouse gas (GHG) emissions reduction intended to stabilize atmospheric concentrations of these gases and avert the worst aspects of anthropogenic climatic change. This paper presents what the authors believe to be some of the critical, though seldom discussed,

¹ Quote taken from the scoping document sent out by MIT to participants of this July 2010 conference, for which this paper was invited.

complexities surrounding many of the purported benefits of expanded CO₂-EOR, as well as a discussion of why CO₂-EOR may not be the stepping stone to full-scale CCS deployment that many assume (or hope) it will be.

2. CO₂-EOR and CCS

Before embarking on analyses of the purported cost savings potential, energy security, and environmental benefits of CO₂-EOR, it is important to briefly clarify the distinction between CO₂-EOR and CCS. CO₂-EOR represents the process by which CO₂ is injected into depleting oil fields for the purpose of enhancing the recovery fraction of the oil that remains in the field following primary and secondary production methods (Meyer, 2007). According to recent survey data by Koottungal (2010), there are 129 CO₂-EOR projects operating around the world, with 114 of those in the U.S. Given the lack of binding GHG constraints in the countries where these CO₂-EOR operations are taking place, one must assume that each of these projects is focused on optimizing oil recovery. The vast majority of CO₂-EOR projects inject CO₂ produced from natural underground accumulations; in the U.S. and Canada, naturally-sourced CO₂ provides an estimated 83% of the CO₂ injected for EOR, with anthropogenic sources providing the rest (Moritis, 2010).

Though it shares some technical characteristics and methods with CO₂-EOR, CCS represents technologies focused on a different objective: the long-term isolation of CO₂ in the deep subsurface as a means of mitigating the risks of global climate change. There are a number of potential target geologic formations being examined for sequestering CO₂ deep in the subsurface including depleted oil and gas fields, as well as deep saline-filled reservoirs (IPCC, 2005). Depleted oil and gas fields are attractive options given their proven capability of securely trapping fluids and gas over geologic timescales, but carry with them additional concerns and risks because of the number of wellbore penetrations. A number of studies have examined the candidate CO₂ storage resources available around the world, and deep saline formations (DSFs) consistently provide the bulk of the CO₂ storage potential, orders of magnitude higher than the volumes likely to be found in depleted oil and gas fields (Dahowski et al., 2005; Dahowski et al., 2010; IPCC, 2005; NETL, 2007; Takahashi et al., 2009). For CCS to truly make a difference in the global challenge to reduce emissions, storage in DSFs has been shown repeatedly to be the primary reservoir application for CCS (Edmonds et al., 2007; IPCC, 2005; MIT, 2007; Wise et al., 2007). Still, CCS coupled with CO₂-EOR could be attractive in locations with significant available capacity and where conditions are amenable to both long-term CO₂ storage and EOR (see for example Ambrose et al., 2008; ARI, 2010).

However, CO₂-EOR as commonly practiced today does not meet the emerging regulatory thresholds for CO₂ sequestration, and considerable effort and costs may be required to bring current practice up to this level. Of the four large complete end-to-end commercial CCS facilities on the planet today, only one employs CO₂-EOR: the Dakota Gasification - Weyburn CCS project. Given that the world today lacks the kind of long term commitment to progressively tighter greenhouse gas constraints (a requirement to stabilize atmospheric CO₂ concentrations, see Wigley, et al., (1996)) that would be needed to motivate large scale CCS deployment, the fact that only the Dakota Gasification - Weyburn CCS project makes use of its CO₂ for EOR suggests that CO₂-EOR represents one of a larger set of possible CCS configuration rather than a critical stepping stone for component CCS technologies. The In Salah, Sleipner, Snøvit and (in the near future) Gorgon CCS projects all dispose of their CO₂ into "non-value-added" DSFs and therefore do not generate revenue via recovered hydrocarbons. If the rents associated with selling CO₂ for use in CO₂-EOR were so compelling and necessary for CCS projects then it seems counterintuitive that the majority of these early CCS facilities fail to make use of this valuable revenue stream.

There are likely a number of reasons for this, including the complexity of CO₂-EOR projects and their need for additional injection and production infrastructures that are often overlooked in discussions that equate CO₂-EOR to CCS. Figure 1 for example shows the extensive infrastructures for oil, water and CO₂ required to make CO₂-EOR economically viable at the Weyburn field. Koottungal (2010) states that there are 170 CO₂ injector wells and 320 oil production wells at Weyburn. This large infrastructure should be compared to the much smaller infrastructures required to store CO₂ in deep geologic structures at Sleipner and Snøvit where, due to the high permeability at these sites, both projects are able to inject more than 1MtCO₂/year via a single injector well (Michael et al., 2010). Even at In Salah where the average permeability of the storage formation is up to three orders of magnitude lower than the conditions at Sleipner and Snøvit, CO₂ storage on the order of 1MtCO₂/year is accomplished through only three directional injector wells (Michael et al., 2010). The Gorgon CO₂ storage facility in Australia will be injecting close to 5MtCO₂/year into a relatively low permeability deep saline formation (average permeability of 25 mD) through 9 injector wells along with four water production wells which will be used to manage reservoir pressure (Michael et al., 2010).

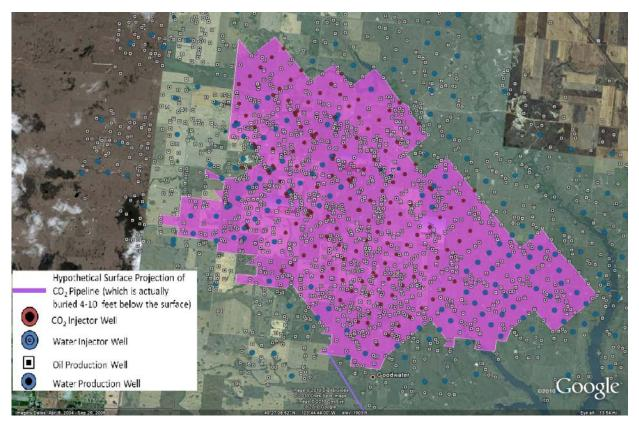


Figure 1: Areal View of Weyburn CO₂-EOR Field and Key Oil, Water, and CO₂ Well Infrastructures (for a description of the data and methods use to prepare this figure please see Dooley, 2009)

Even with nearly 40 years of operational experience, and even with a growing number of projects utilizing anthropogenic CO₂, it is only the Dakota Gasification - Weyburn CCS project that represents a complete end-to-end CO₂-EOR based CCS deployment. No other CO₂-EOR projects are viewed as CCS projects due to missing operational and CO₂ monitoring elements that are critical to demonstrating the effectiveness of the process for safely isolating CO₂ away from the atmosphere for the purpose of addressing climate change. The Weyburn project has incorporated significant risk assessment and extensive monitoring programs to verify the secure storage of the injected CO₂ (IEAGHG, 2005) which are critical aspects of the regulatory concept of a "complete end-to-end CCS project" which lies at the core of the distinction between CO₂-EOR and CCS.

3. The Threshold for Generating Tradable GHG Emission Reduction Credits

It is important to note that deploying GHG emissions reduction strategies is not simply an altruistic enterprise. The purpose of implementing any GHG emissions reduction strategy or technology is to obtain certified documentation that an entity's GHG emissions have been reduced by a specific verifiable quantity. This is especially true when it comes to capital-intensive single purpose technological systems like CCS. One employs these GHG emission reduction technologies to ensure compliance with some form of binding regulation in order to avoid penalties that would be levied for noncompliance. Certification processes are certain to demand rigor beyond simply establishing that CO₂ has been injected into the deep subsurface in order to issue certified GHG emissions reductions credits for CCS projects. Moreover, the degree of regulatory rigor applied is heightened by the need to foster economic efficiency and credibility in the implementation of the GHG emissions reduction policy by requiring that each ton of verified emissions reduction from any certified emissions mitigation activity be equivalent to and interchangeable with any other ton of verified reduced emissions.

Thus, as noted by Jaramillo et al., (2009) in terms of climate mitigation, the test for CO₂-EOR is not as simplistic as establishing that the use of CO₂ from anthropogenic CO₂ sources for CO₂-EOR results in lower overall GHG emissions than CO₂-EOR using CO₂ sourced from natural domes. The issuance of certified and fungible GHG emissions credits for any mitigation / offset project will likely be based upon net avoided emissions within a defined system boundary such that additional emissions created in the process of the mitigation opportunity are subtracted from the gross offset generated. In simple terms, CCS derived GHG emission reduction credits will be based on the net volume of CO₂ injected less the emissions associated with running the CCS project. Lifecycle analysis tools will likely be needed to understand the *net avoided* emissions for a CO₂-EOR project – accounting for both the net CO₂ stored in the reservoir as well as the additional emissions resulting from the CO₂-EOR processes, including the energy required to separate and reinject the more than 50-67% of injected CO₂ that is produced along with the oil after breakthrough (IPCC, 2005).

In reviewing the evolving body of proposed and enacted rules that would govern how CO₂ storage will be regulated in practice, it seems clear that a distinction is being drawn between the regulation of CO₂ stored in a geologic structure like a DSF versus CO₂ used for CO₂-EOR. For example, the U.S. Environmental Protection Agency (USEPA) Proposed Mandatory Reporting Rule (MRR) makes it clear that different levels of reporting will be required for conventional CO₂-EOR than will be required of what the USEPA calls geosequestration. The MRR would require the calculation of CO₂ entrained in the produced oil as well as different (albeit lesser) reporting of fugitive CO₂ emissions for CO₂-EOR based projects (USEPA,

2010). Still, the reporting threshold for geosequestration projects would be significantly higher. This was likely done to limit interference with current CO₂-EOR practices but could also present a barrier to entry for those wishing to convert CO₂-EOR projects to certified geosequestration projects if one cannot produce the appropriate baseline and historical fugitive emissions data.

The recently enacted Tax Credit for Carbon Dioxide Sequestration under Section 45Q also explicitly differentiates between injection of CO₂ into a DSF for CCS and CO₂-EOR (IRS, 2009). Further, the proposed USEPA Underground Injection Control Program Class VI CO₂ Well regulation makes it clear that abandoned wells intersecting the proposed storage reservoir that are within the area of review would need to be identified, located, and plugged prior to using the field for storage (USEPA, 2008). As noted by the IPCC (2005), this requirement reflects the fact that "storage security in mature oil and gas provinces may be compromised if a large number of wells penetrate the caprocks." Again from the perspective of a regulator being asked to award certified, fungible GHG emission reduction credits, it is imperative that additional risks such as previously drilled wells in depleted oil and gas fields – often dozens (and sometimes hundreds) of wells per square mile – be taken into account (see Figure 2, after USGS, 1996).

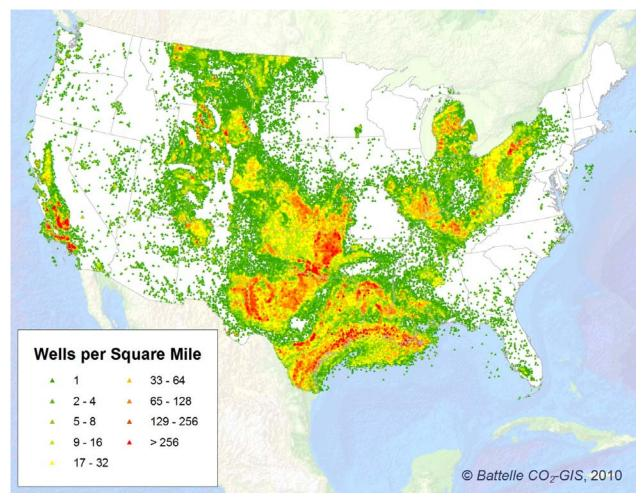


Figure 2: Well density for hydrocarbon exploration and production wells, based on data from the 1995 National Oil and Gas Assessment (USGS, 1996).

An additional factor that speaks to this regulatory distinction between CCS with CO₂-EOR is in regards to mineral ownership rights. Marston and Moore (2008) note that even after CO₂-EOR is complete and a depleted oil field is used "purely for CO₂ storage" there will still be a significant quantity of oil remaining in the reservoir. All of this stored CO₂ could eventually help mobilize some of the remaining oil and there could be future technological progress with respect to oil production techniques that could enable production of additional oil from the field. Thus according to Marston and Moore (2008), "pore space available for CO₂ storage" in a depleted oil field should only be construed as those pores that have been liberated of their formation fluids (oil, water and gas); while the pores that contain residual hydrocarbons after production could still be considered a valuable mineral right. Thus there is potentially an added level of complexity for those selecting to store CO₂ in depleted hydrocarbon formations in that who "owns" the

reservoir (whether the mineral, water, or surface rights owner) is based in part upon the presence or absences of valuable minerals in the formation.

The emerging differentiated regulatory treatment of CO₂-EOR is clear, though whether it is problematic or burdensome remains to be seen. These regulations recognize that the gap between simply injecting CO₂ to increase oil recovery and injecting it to ensure that it will never enter the atmosphere is not trivial and cannot be simply addressed by simple mass balance of the volumes of CO₂ injected and produced in a given CO₂-EOR flood. At its core, this "gap" represents a set of activities that would not be undertaken on a business-as-usual EOR project, and may incur significant cost. As noted by the IPCC (2005) "current monitoring for EOR is designed to assess the sweep efficiency of the solvent flood and to deal with health and safety issues." For the purposes of climate mitigation, there would also be requirements for preinjection activities such as field characterization and mitigation of leakage pathways (including abandoned wells); co-injection activities such as groundwater monitoring, injectate monitoring by multiple methods, iterative reservoir modeling, and efforts to optimize for CO₂ storage and security, rather than oil recovery alone; and post-injection activities such as continued monitoring, modeling and site closeout. Thus, the implication in much of the technical literature that CO₂-EOR is essentially identical to geologic CO₂ storage – except that one "gets paid" for CO₂ injected into the oil field – is simply not true. The requirements necessary to qualify CO₂-EOR as a geosequestration project are not trivial and involve significant work and cost throughout each stage of the project.

4. On the Wisdom of Extrapolating from 40 years of CO₂-EOR in West Texas

While we are all generally comfortable extrapolating from past experiences in our day-to-day lives, significant alterations to the paradigm under which past decisions were made may well result in very different outcomes for future decisions. Nevertheless, much of the technical, legislative, and public policy dialogue about the prospective role of CO₂-EOR is based on a largely implicit extrapolation of the growth of CO₂-EOR in the United States and in particular in West Texas over the past four decades. However, there is relatively little attention paid to the underlying drivers for this significant expansion of CO₂-EOR in the U.S. during this period.

Expansion of CO₂-EOR in the United States was not exclusively driven by some combination of specific gravity of the oil, remaining original oil in place, depth to the oil bearing formation, temperature of the oil bearing formation, the permeability of the formation, the degree of heterogeneity within the oil bearing formation or the many other technical factors which are often used to compute the theoretical potential of

EOR fields to store anthropogenic CO₂ (Gozalpour et al., 2005; IPCC, 2005; Meyer, 2007). Instead, the principal drivers were economic and political. For example:

- Mandelker (1992) makes it clear that federal efforts to explicitly support CO₂-EOR go back to the early 1970s: "Since the oil shocks of the late 1970s whenever the political climate has been right, steps to encourage domestic EOR have been taken [by the federal government]."
- While OTA (1978) makes it clear that direct federal support for enhanced oil recovery -- specifically including CO₂-driven EOR can be traced back to at least 1976 when the Emergency Petroleum Allocation Act was amended to provide price incentives for "bona fide tertiary enhanced recovery (EOR) techniques." The report goes on to note that the President's 1977 National Energy Plan called for decontrolling the price of domestic oil produced via EOR which would provide a significant monetary incentive to begin seriously exploring ways to deploy nascent EOR production technologies on a large scale.
- As detailed by (Dooley et al., 2009a), there were substantial federal subsidies that funded a significant portion of the existing large CO₂ pipeline network supporting current CO₂-EOR in the United States. As documented in that paper, U.S. oil companies paid \$88.5 billion (in constant 2005 US\$) between 1980-1985 in Windfall Profits Taxes (WPT) which provided a strong incentive to produce more oil from existing fields rather than bringing new fields into production. Norman (1994) states unequivocally that, "There is no question that for crude oil produced from Permian basin oil fields, this [substantially lower] WPT rate differential favored CO₂ flood development."
- During the period 1994-2005, the Internal Revenue Service paid out an estimated \$1.3 to \$1.9 billion (in constant 2005 US\$) under the Section 43 Enhanced Oil Recovery Tax Credit, which directly subsidized the creation of new CO₂-EOR floods, the expansion of existing CO₂-EOR projects, and associated purchases of CO₂ (Dooley, et al., (2009a).

While there was clearly a lag between the application of these federal subsidies² and the production of oil from CO₂-EOR floods and while there was certainly significant private funding invested into these fields and their associated infrastructure, there can be no doubt that federal subsidies in the name of energy

² It is also worth noting that there were and in many cases still are significant state level subsidies for CO₂-EOR based domestic oil production in the name of domestic energy security or regional economic growth (Martin, 1992).

security played a decisive role in establishing the existing CO₂-pipeline network. As can be seen from Figure 3, more than 60% of the existing 3900 miles of CO₂ pipeline in the United States was built in the 1980s with the vast majority of these CO₂ pipeline built in and around West Texas (Dooley et al., 2009a).

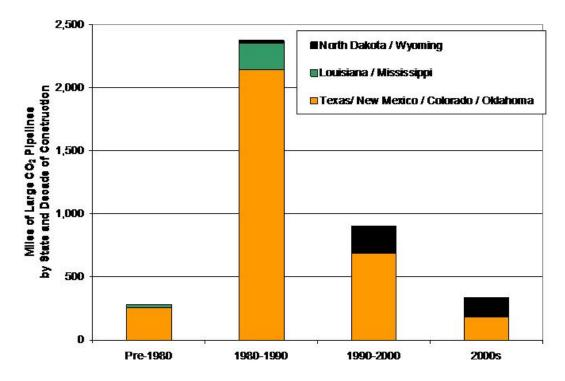


Figure 3: Additions to the US CO₂ Pipeline Infrastructure by decade and by region (taken from Dooley et al., 2009a)

These existing CO₂ pipelines are important "sticky" pieces of capital; they are unlikely to be relocated and their O&M costs are small compared to their construction costs (McCollum and Ogden, 2006; Norman, 1994; Smith, 2009). These existing CO₂ pipelines represent an implicit subsidy for any given CO₂-EOR flood that accesses these existing lines as the new CO₂ flood does not need to pay the entire cost of producing CO₂ from a dome and delivering it to a given field. Thus, it is not clear to the extent to which it is appropriate to extrapolate field level CO₂-EOR production cost data in areas that are served by these existing CO₂ pipelines to regions of the U.S. where there is CO₂-EOR potential but no extant pipeline infrastructure.

5. Is There a Need to Build Out a National CO₂ Pipeline Network before CCS Can Deploy?

The largely overlooked role of the federal government's past subsidization of the existing CO₂-pipeline network in the name of energy security is germane to discussions of the future role of CO₂-EOR as a means of reducing greenhouse gas emissions as there are numerous analyses that suggest there is a need

to build out a large CO₂ pipeline network like what exists in West Texas in order for CCS technologies to deploy.

Figure 4 shows three recently published estimates of large continental CO₂ pipeline networks that the authors of these studies say would be needed before 2030 and whose existence would facilitate the commercial deployment of CCS. It is difficult to understand the rationale for a CO₂ pipeline network on this scale. In our bottom-up modeling of CCS deployment in the U.S., we employ an assumption that individual CCS facilities will construct and operate their own dedicated CO₂ pipeline system (Dahowski et al., 2005; Dahowski et al., 2010; Dooley et al., 2006). This assumption of dedicated source-to-sink CO₂ pipeline networks has been criticized as too simplistic in that it overestimates the amount of CO₂ pipeline needed by forgoing the purported cost savings associated with networked CO₂ pipeline systems. However when we employ this assumption in our modeling (see Table 1 for an example of the results of this bottom-up modeling), we see a national CO_2 pipeline system that would plateau at perhaps 30,000 miles which would deploy over the course of many decades. This 30,000 miles would be enough to decarbonize the vast majority of existing large CO₂ point sources in the U.S., including fossil fuel fired baseload power plants and large swaths of industry (Dahowski and Dooley, 2004; Dooley et al., 2009a; Dooley et al., 2005; Wise et al., 2010a). Assuming that future CO₂ sources will largely be built on brownfield sites and/or use proximity to CO₂ storage reservoirs as a siting criterion, the 30,000 miles of one-to-one pipelines we have estimated in our previous work could potentially represent an upper limit on total CO₂ pipeline that needs to be built. In light of this, estimates of 66,000 miles (ICF, 2009) or 73,000 miles (Kelliher, 2008) seem to overestimate the deployment of CO₂ transport infrastructure by a factor of two or more.

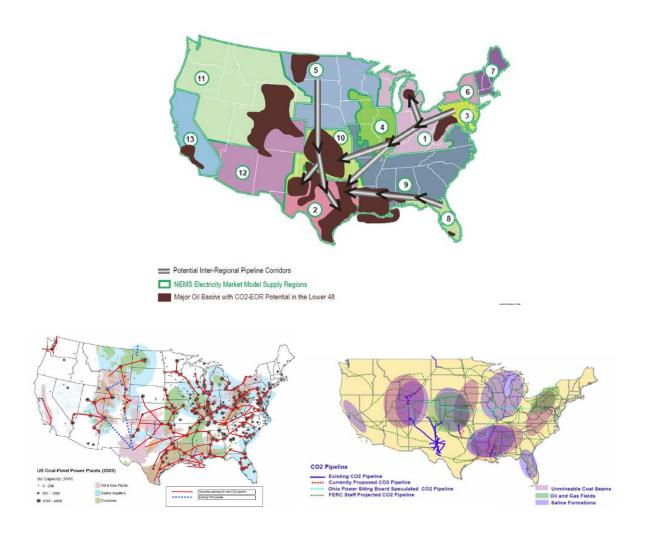


Figure 4: Three views of the need for a large national CO_2 pipeline network by 2030 (top figure, major CO_2 pipeline corridors for CO_2 EOR by 2030 (ARI, 2010), figure in the lower left projection of 66,000 miles of CO_2 pipeline need by 2030 (ICF, 2009); figure in the lower right projection of 73,000 miles of CO_2 pipeline needed by 2030 (Kelliher, 2008)

Others have based their estimates of the need for a large national CO₂ pipeline network upon simple volumetric calculations that compare the volume of oil moved around the world today and its associated infrastructure to the volume of CO₂ that would need to be stored in the future and then state that it would require roughly the same pipeline infrastructure (see for example MIT, 2007; Smil, 2008). Unfortunately, these volumetric comparison-based estimates fail to appreciate the distinction between high and low value-added commodities; oil and natural gas consumers in New York City, Boston, Chicago and Peoria are willing to pay to have these high value-added commodities shipped over large distances so that they can use them to create further value-added products and services. The same cannot be said about pipeline

quality CO_2 , especially when CCS systems deploy to the extent that there are billions of tons of CO_2 needing to be stored annually. At these scales, CO_2 becomes a waste product that has zero (or as will be discussed below more than likely a negative) value associated with it. Economic analysis suggests that one will likely seek to dispose of the CO_2 as close to the point of generation as feasible, subject to site suitability factors and non-transport cost variables.

Table 1: Rates of CCS Adoption and the Build Out of CO₂ Pipeline Infrastructure under WRE450 and WRE550 Atmospheric CO₂ Stabilization Policies (data taken from (Dooley et al., 2009a)

	WRE 550 Stabilization	WRE 450 Stabilization
Average annual number of power plants adopting CCS 2010-2030	1-3 per year	~ dozen per year
CCS Adoption by high purity CO ₂ point sources 2010-2030	(relatively) slower adoption of CCS by high purity CO ₂ point sources	(nearly) all high purity CO ₂ point sources decarbonized within a decade
Average growth in CO ₂ pipelines 2010-2030	~ 300 miles/year	<900 miles/year
Average source-sink pipeline length	Tens of miles	Tens of miles
CO ₂ Pipelines in Operation 2030	<10,000 miles (i.e., doubling existing CO ₂ pipeline system)	~22,000 miles
CO ₂ Pipelines in Operation 2050	~16,000 miles	~28,000 miles

Our detailed modeling of CCS adoption across the United States in response to an economic-based climate policy (e.g., a carbon tax or a cap and trade) suggests a temporally and spatially heterogeneous pattern of CCS adoption in response to the climate policy (see for example, Dooley et al., 2005; Wise et al., 2007). This is important and suggests that it is highly likely that the "optimal" placement of a CO₂ pipeline network might only be apparent in hindsight many decades from now. In fact, a recent study by Johnson and Ogden (2010) indicates that only in later phases of CCS deployment for climate mitigation purposes do networked pipelines begin to make economic sense and that for the early to middle stages of deployment, direct pipelines between each source and sink are more cost effective. Further, it particularly does not make a lot of sense from a climate mitigation perspective to develop a long-term transportation backbone to deliver CO₂ to a currently attractive promising area of CO₂-EOR production without

establishing that large additional suitable storage capacity exists in the area that can handle storage demand over the long term.

In looking to the future, it is also worth considering the extent to which there are likely to be federal subsidies that would accelerate CO₂ pipeline development. The currently available Section 45Q tax credit provides a subsidy of potentially up to \$10/tonCO₂ for no more than 75 MtCO₂ from anthropogenic sources used for CO₂-EOR (IRS, 2009). Moritis (2010) reports that 17% of the CO₂ used for CO₂-EOR in the United States in 2008 came from anthropogenic (non-dome) sources. That would imply approximately 9 MtCO₂/year of anthropogenic CO₂ is already being used for CO₂-EOR and thus if these existing facilities alone applied for the Section 45 Tax Credit, the entire authorized amount would be exhausted in a little more than 8 years. This would do little to incentivize development of new technologies or infrastructure that would help migrate from early CO₂-EOR based applications to CCS deployed by baseload power plants injecting their CO₂ into non-value-added DSF reservoirs.

The authors remain skeptical of arguments for expanded CO₂-EOR that are, at their core, extrapolations of what happened in the past in an effort to address energy security concerns, a fundamentally different motivation than stabilizing atmospheric concentrations of GHGs.

6. Cost Savings Associated with CO₂-EOR for CCS: Why Share Rents with Your Commodity Supplier?

A core argument made in support of the proposition that CO₂-EOR will provide a bridge to larger CCS deployment is that the revenue associated with selling CO₂ to an EOR operator would result in substantial income for power plants or other large anthropogenic CO₂ point sources that could be used to lower the overall cost of employing CCS and therefore speed the large scale commercial adoption of CCS as a means of addressing climate change. For example:

- "Revenues from CO₂ sales to the oil industry can offset some of the costs of CO₂ capture from both natural gas- and coal-fired power plants, as well as other industrial facilities producing large volumes of CO₂." (ARI, 2010)
- A 2004 report from the Center for Clean Air Policy (CCAP, 2004) projected that as much as 17.5 GW of new IGCC+CCS power plants could be built by 2020 with the incremental cost of these plants being offset by a market and a positive price for all the CO₂ captured by this vast new fleet

of power plants. This report's modeling suggested the scale of the rents associated with selling CO₂ for CO2-EOR could be so profitable that "Regional wholesale [electricity] prices decrease by 1 percent to 5 percent in the regions in which enhanced oil recovery credits are available."

• While a 2008 report from the World Resources Institute (Fernando et al., 2008) asserted that "[CO₂-driven] EOR can create benefits of up to \$55 per ton of CO₂ (excluding the cost of the wells and CO₂ recycling), which can potentially offset part or even total capture costs ... [this] cost advantage could potentially encourage early adopters of CCS technology ... [and] may be a way to spearhead commercial deployment and an infrastructure build-out for regular carbon capture and permanent sequestration."

Assertions such as these stem from the fact that CO₂-EOR is undertaken as a profitable endeavor, motivated by revenues from the recovered oil. At present there is a positive price for pipeline quality CO₂ in regions of the U.S. that already employ CO₂-EOR. This positive price has been rising in the past several years along with oil prices. The flawed logic that extrapolates this current situation into the future assumes that (1) the positive price for pipeline quality CO₂ will persist for a significant period of time into the future and (2) the rents associated with the production of a valuable commodity like oil would be shared with the upstream supplier of pipeline quality CO₂, a low value-added commodity.

Both of these premises hinge on whether pipeline quality CO₂ remains a scarce resource relative to the demand. Figure 5 shows supply and demand for pipeline quality CO₂ under a scenario (illustrated at t=0) in which CO₂ supply is scarce relative to demand resulting in a positive price for CO₂ as well as a scenario (t=1) in which the supply of pipeline quality CO₂ is far in excess of any potential demand for this basic commodity. In this second situation, the price paid for pipeline quality CO₂ should drop and eventually become negative. That is, the suppliers of pipeline quality CO₂ (e.g., a large power plant that employs CCS as a means of reducing its GHG emissions) would have to pay a disposal fee rather than be able to demand payment for their CO₂. There would no longer be "buyers" willing to purchase their CO₂.

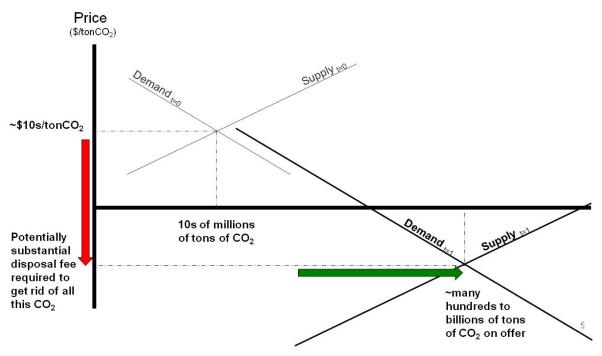


Figure 5: Illustration of supply and demand for pipeline quality CO_2 and the resulting price paid under two scenarios of assumed scarcity (taken from Dooley, 2004)

If pipeline quality CO₂ remains scarce, then it is reasonable to assume that the supplier (i.e., the anthropogenic CO₂ point of origin which might be different from the entity that delivers pipeline quality CO₂ at the boundary of a CO₂ flood) will have some ability to set the price of pipeline quality CO₂ and receive some positive price (i.e., payment) for supplying this commodity. While potentially dated, Norman (1994) examined the market for pipeline quality CO₂ in West Texas in the early 1990s and found the market to be oligopolistic in nature (i.e., a small number of sellers were able to control supply and therefore influence the price paid). This is what one would expect in a market characterized by scarcity and high barriers to entry. However when CCS systems are deployed on a large scale because of GHG emissions constraints, a very different market structure for pipeline quality CO₂ should exist. When the supply of pipeline quality CO₂ on offer significantly exceeds demand, the rents from CO₂-EOR do not accrue to the upstream supplier of CO₂-EOR. Under these market conditions, while CO₂-EOR may remain profitable, the revenue streams would no longer accrue to the anthropogenic CO₂ point source supplier and the cost of capturing the CO₂ would not be offset. For a more rigorous treatment of the evolving pricing of pipeline quality CO₂ for CO₂-EOR in a greenhouse gas constrained world readers are encouraged to consult Leach et al. (2009).

7. Matching CO₂ Supply and Demand for CO₂-EOR

This simplified "Economics 101" discussion of supply and demand and resulting prices for CO₂-EOR is not merely a macroeconomic phenomenon. There is also reason to question the scale and sustainability of revenues received by individual facilities selling CO₂ to individual EOR projects. Here we present preliminary results of work to be formally presented this fall on the role of CO₂-EOR when applied to a large CO₂ point source such as a power plant (Davidson, Dooley and Dahowski 2010).

Previous evaluations of economy-wide CCS deployment have typically applied a simplifying assumption that 100% of the potential storage capacity for a given formation is available on the first day of the analysis, as well as an assumption that the assumed injection rate impacts only the number of wells required to inject a given volume of fluid per year and is thus considered exclusively as a cost driver rather than a technical one. However, as discussed by Dahowski and Bachu (2006), storing CO₂ in a field undergoing CO₂-EOR is subject to a set of constraints to which storage in DSFs is not, and these constraints – particularly variable demand for CO₂ – may strongly influence the ability of an EOR field to serve as a baseload storage formation for commercial scale CCS projects undertaken as a means of addressing climate change mitigation targets. While each EOR field will be unique and will respond to CO₂ stimulation in different ways based on reservoir-specific characteristics and project design, Figure 7 illustrates the general pattern of high initial demand for new CO₂ coupled with a decrease in demand as recycled CO₂ is used for an increasingly larger portion of the total injection volume. This behavior is consistent with most current CO₂-EOR practices and is critical to understanding the impact on commercial-scale CO₂ storage in EOR fields. Again readers are encouraged to consult Leach et al. (2009) which models the same temporal dynamic; SSEB 2006 and IPCC 2005 also both make explicit reference to the changing demand for "new" CO2 as the CO2 flood matures and more CO2 is recycled. Here we apply the CO₂ demand profile shown in Figure 7 to a hypothetical 1000 MW IGCC+CCS which produces 6 MtCO₂ per year. We further assume that the IGCC is employing CCS as an alternative to paying an assumed significant disincentive associated with venting CO₂ to the atmosphere. In order to avoid penalties associated with emitting CO2 not used by the CO2-EOR project, excess CO2 will need to be stored in a suitable nearby deep saline formation under this scenario.

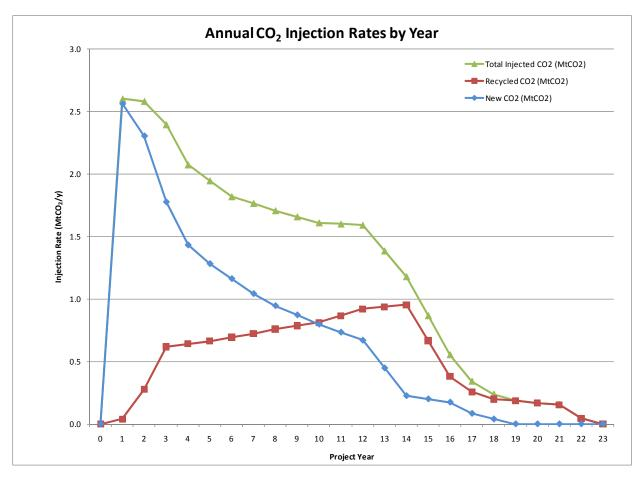


Figure 7. CO₂ demands from a typical west Texas CO₂-EOR project, assuming 20 injection wells per project (Davidson et al., 2010 forthcoming; after Jarrell et al., 2002)

Preliminary modeling indicates that during the first year of injection, this large IGCC+CCS would rely on the "back-up" deep saline formation-based storage for over 50% of its storage needs with the remaining CO₂ utilized in the CO₂-EOR project. The reliance on deep saline formation based storage grows annually, reaching 90% within 15 years and 100% within 20 years (Figure 8). The only way to counteract this inherent declining demand for "new" CO₂ for the flood (i.e., CO₂ derived from the IGCC source rather than via recycling) is to link multiple CO₂ flood-ready projects together to enable a larger fraction of total storage in EOR fields rather than the backup DSF.

Fractional Storage by Formation Type

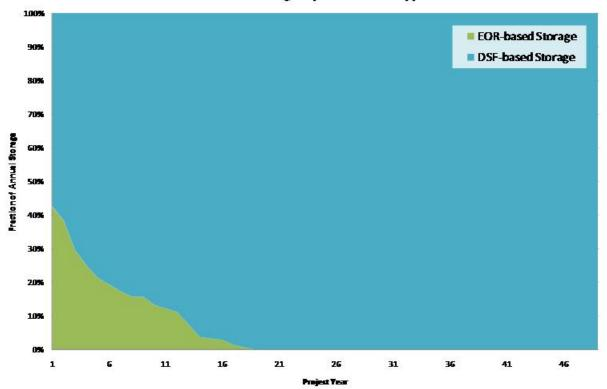


Figure 8: Annual CO_2 Stored by Formation Type for Hypothetical 1000 MW IGCC+CCS storing in a single EOR project and employing a DSF for supplemental storage of the CO_2 not demanded by the EOR project.

As can be seen in Figure 9, those costs need to be captured in the analysis of the economic benefit of CO₂-EOR as it relates to accelerating the deployment of CCS because not fully capturing the cost associated with these additional infrastructures can have a profound effect on the perceived cost reduction potential of CO₂-EOR based storage.

We have also begun to estimate the costs associated with storage in each field type – including revenues from incremental EOR production – along with the cost of CO₂ capture and compression over the assumed 50-year life of this IGCC+CCS facility. In the first year of operation, the assumed offsetting EOR revenues could reduce the net cost *to society* of employing CCS by over 70% (i.e., regardless of which entity(s) captures the incremental EOR revenues) for the IGCC plant relative to simply storing in a DSF, but this savings is halved within the first few years, and decreases until it disappears altogether by the middle of the second decade. This suggests that, under a single-project scenario such as this, EOR-based CCS is not likely to have more than a modest impact on the cost of electricity generated by a large IGCC plant seeking to store the CO₂ produced from round-the-clock operations over its lifetime.

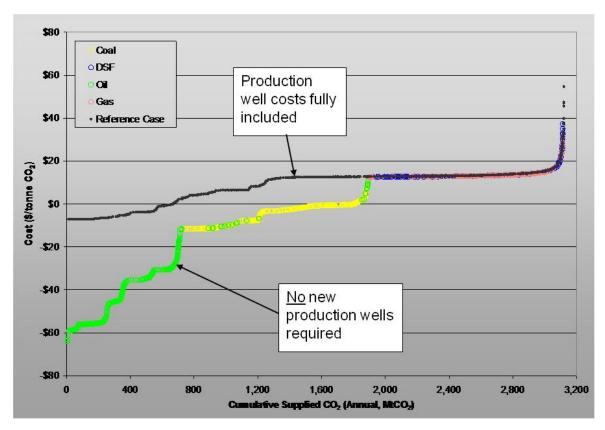


Figure 9. The impact on the cost of transport and storing CO_2 in the US depending upon modeling assumptions regarding the amount of additional infrastructure needed for CO_2 -EOR and ECBM based storage options (Dahowski, et al., 2005)

8. A Final Note on CO₂-EOR and Energy Security

As noted above to many, CO₂-EOR looks just like CCS but in fact differs in some fundamental ways. It entails more complexity than is often discussed, and in many cases it is unlikely to appreciably offset the cost of CO₂ emissions mitigation. But can it still provide value by decreasing U.S. reliance on imported oil? Again, the answer is more nuanced and less straightforward than typically presented (ARI, 2010; SSEB, 2006; Steelman and Tonachel 2010).

Ample technical literature supports the conclusion that, absent a global commitment to significantly reduce GHG emissions, the world will expand its use of unconventional hydrocarbon resources (e.g., oil shale, tar sands, coal-to-liquids) to replace declining conventional oil production (Dooley et al., 2009b; IPCC, 2007; US Climate Change Science Program, 2007). Given the energy intensity of producing transportation fuels from many of these unconventional hydrocarbon resources (see for example the comprehensive analysis of Brandt and Farrell, 2007), the expansion of unconventional hydrocarbon

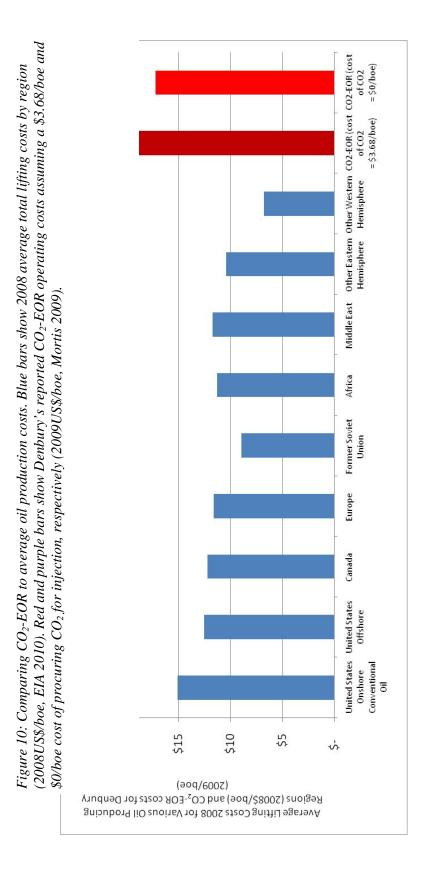
production in a world without stringent GHG emissions constraints will certainly lead to increased GHG emissions.

However, the imposition of climate policies can fundamentally alter the composition of energy resources that the world draws upon to augment declining conventional oil resources. In order to stabilize atmospheric concentrations of GHGs, the cost associated with releasing these gases to the atmosphere must increase in real terms over time (Wigley et al., 1996). As the cost of emitting GHGs to the atmosphere increases, the energy- and GHG-intensity of these unconventional hydrocarbons will make them less competitive with other options such as biomass-derived fuels and electric passenger vehicle (Dooley et al., 2009b; Luckow et al., 2010; Wise et al., 2010b). This undermines the assertion that there is a beneficial synergy between the need to continue producing crude oil and climate mitigation that can uniquely delivered by CO₂-EOR, despite claims by groups as diverse as the Natural Resources Defense Council (Steelman and Tonachel 2010), Advanced Resources International (ARI, 2010), and the Southern States Energy Board (SSEB, 2006). Fundamentally, this assertion relies on extrapolation of past trends into the future, but if the world is serious about stabilizing atmospheric concentrations of GHGs, simply asserting that the world needs more fossil-derived transportation fuels because electric vehicles and biofuels have not been competitive in the past does not support the conclusion that CO₂-EOR is an inherently beneficial activity that must be sustained and expanded.

There is also no economic or technical justification for assuming that domestically produced CO₂-EOR oil will directly displace oil imported from nations considered hostile to the United States and its allies as argued by Steelman and Tonachel (2010), ARI (2010), and SSEB (2006). Figure 10 shows the average total lifting costs for producing a barrel of oil (including taxes) from major oil producing regions of the world as reported by EIA (2009). As Figure 10 demonstrates, the U.S. tends to be a high cost producer of oil relative to other nations. Figure 10 also includes data for Denbury's CO₂-EOR operating costs for the second quarter of 2009 (Moritis 2009), along with a hypothetical estimate for CO₂-EOR operating costs based upon these Denbury data with the added assumption that delivered pipeline quality CO₂ is free for a CO₂ flood operator.³ The data in Figure 10 strongly suggest that in a global oil market, increased

_

³ This assumes that the EIA's (2010) definition of lifting costs is similar to the costs that Moritis (2009) reports for Denbury. The data reported by Moritis are more detailed than those provided by the EIA making it difficult to verify direct comparability between the datasets. The costs reported by Mortis are comparable to similar figures presented by SSEB (2006) for "Typical CO₂-EOR per Barrel Costs" for a 1st of a kind and an nth of a kind CO₂-EOR flood.



Page | 24

domestic CO₂-EOR driven oil production – even if there were no cost to the CO₂-EOR producer associated with acquiring pipeline quality CO₂ – could just as easily displace oil production from the Gulf of Mexico or lower the marginal global price of crude oil.⁴

Figure 11 shows the historical and projected contribution of domestically produced CO₂-EOR produced oil as a fraction of the nation's annual oil consumption over the 50 year period 1980-2030. The historical data here are from Moritis (2010) and show that domestically produced CO₂-EOR oil grew from virtually nothing in the early 1980s to the point where it now accounts for approximately 2% of US annual oil consumption. The projected data come from the Annual Energy Outlook (EIA, 2010) and reflect EIA's belief that future higher oil prices along with some technical improvement should increase the share of U.S. oil consumption met by domestically produced CO₂-EOR crude to slightly less than 8% by 2030 under the EIA's Reference Case (i.e., no climate policy). Domestically produced CO₂-EOR crude is clearly an important and growing component of the nation's energy portfolio and it is expected to continue its contributions into the future.

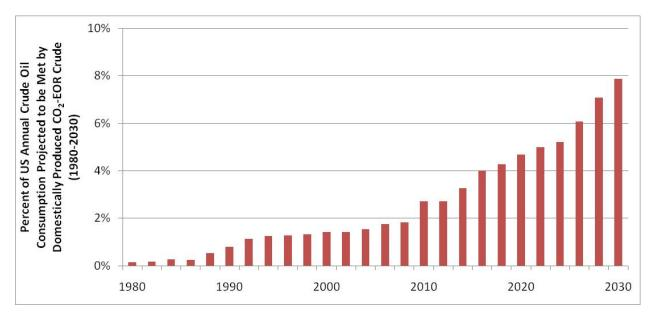


Figure 11. Fraction of U.S. Annual Oil Consumption Met by Domestically Produced CO_2 -EOR Crude over the period 1980-2030 (historical data are from Moritis (2010) while future projections are from the Reference Case from EIA (2010))

⁴ As noted by Huntington (2006), "The nation is vulnerable to another major [oil] disruption [and the attendant negative economic and security consequences] not because the economy imports oil but primarily because it uses a lot of oil, primarily for gasoline and jet fuel. Even if domestic production could replace all oil imports, which I am not advocating, the economy would remain vulnerable to the [se] types of disruptions."

Figure 12 attempts to put the data in Figure 11 about the growing importance of CO₂-EOR as a source of domestically produced crude oil into a larger economic and geopolitical framework. Figure 12 shows the average annual U.S. dependence on imported oil along with selected efforts to make the U.S. energy independent or less reliant on imported oil over the period 1950-2030. One can see that these efforts to reduce U.S. oil imports have not delivered on their stated goals and have become significantly less ambitious over time. It is also clear from Figure 12 that to date large geopolitical and economic forces have driven significant swings in the degree to which the U.S. imports foreign oil; these swings have often been large and have occurred over relatively short time periods. For example, U.S. dependence on imported oil went from 46% in 1977 to 27% in 1985 and back up to 46% by 1996. This large swing in import dependence dwarfs the 7% reduction in oil imports by 2030 forecasted by Steelman and Tonachel (2010) if one assumes that all additional U.S. oil produced by the recommended aggressive expansion of CO₂-EOR production displaces imports, barrel for barrel.

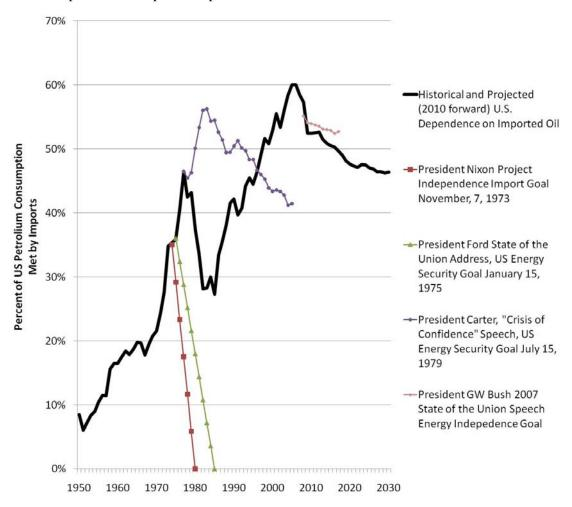


Figure 12: U.S. Historic and Projected Dependence on Foreign Oil and Selected Presidential Energy Security Initiatives (1950-2030)

9. Concluding Comment

It is clear that CO₂-EOR is an important and growing aspect of the United State's energy resource base. The contribution that CO₂-EOR makes to the U.S. economy should not be underestimated or undervalued. It is also clear from the work of Meyer (2007), IPCC (2005) and others that the more than 35 years of experience in using CO₂ for enhanced oil recovery has led to the development of numerous materials, technologies and industrial best practices that should be directly transferable to the large scale commercial adoption of CCS across the global power and industrial economies.

The purpose of this paper is not to call into question the significance of CO₂-EOR as a means of producing oil from domestic fields that are in decline. Rather, the goal was to examine key aspects of conventional wisdom that draws no distinction between CO₂ injection into marginal oil fields to increase hydrocarbon production and the injection, verification and long-term monitoring of CO₂ to ensure retention as a method of complying with binding GHG emissions limits under a future climate policy. This paper has sought to bring some level of rigor to what is often an overly simplified discussion by explicitly distinguishing between the economics of CO₂-EOR and the economics and operational requirements of large scale CCS deployment. CO₂-EOR may offer an opportunity to jumpstart climate protection-motivated CCS deployment in the electric power and other industrial sectors. But overall, it is unlikely to serve as a major stepping stone to commercial-scale CCS deployment. The fact that only one of 129 current CO₂-EOR projects worldwide is regarded or certified as a CCS project, and only 1 of the 4 current commercial scale CCS projects utilizes the CO₂-EOR process, provides significant empirical evidence that CO₂-EOR is not a mandatory step on the path to CCS deployment; it is a useful and in many ways beneficial option for CCS where available and where the extra requirements to document stored CO₂ prove worthwhile, but CO₂-EOR is not core to the deployment of CCS technologies.

REFERENCES

Ambrose, W., Breton, C., MH, H., Núñez-López, V., Hovorka, S., Duncan, J., 2008. CO₂ source-sink matching in the lower 48 United States, with examples from the Texas Gulf Coast and Permian Basin. Environmental Geology 57, 1537-1551.

ARI, 2010. U.S. Oil Production Potential from Accelerated Deployment of Carbon Capture and Storage. Advanced Resources International, Inc, Arlington, VA.

Brandt, A., Farrell, A., 2007. Scraping the bottom of the barrel: CO2 emission consequences of a transition to low-quality and synthetic petroleum resources. Climatic Change 84, 241-263.

CCAP, 2004. Design of a Multipollutant Control Program: Stakeholder Analysis of Potential Policy Options. Center for Clean Air Policy, Washington, DC.

Dahowski, R., Dooley, J., 2004. Carbon management strategies for US electricity generation capacity: A vintage-based approach. Energy 29, 1589-1598.

Dahowski, R., Dooley, J., Davidson, C., Bachu, S., Gupta, N., 2005. Building the Cost Curves for CO₂ Storage: North America. IEA Greenhouse Gas R&D Programme, Cheltenham, UK.

Dahowski, R., Li, X., Davidson, C., Wei, N., Dooley, J., 2010. Regional Opportunities for Carbon Dioxide Capture and Storage in China: A Comprehensive CO₂ Storage Cost Curve and Analysis of the Potential for Large Scale Carbon Dioxide Capture and Storage in the People's Republic of China. Pacific Northwest National Laboratory, Richland, WA.

Davidson, C., Dooley, J., Dahowski, R., 2010 forthcoming. A Quantitative Comparison of the Cost of Employing EOR-Coupled CO₂ Storage Supplemented with a Secondary Deep Saline Formation for Two Large CO₂ Point Sources., GHGT10, Amsterdam.

Development of America's Strategic Unconventional Fuels, 2007. Task Force on Strategic Unconventional Fuels, Washington, DC.

Dooley, J., 2004. CO₂: It is a commodity. Pacific Northwest National Laboratory. Joint Global Change Research Institute, College Park, MD.

Dooley, J., 2009. Visualizing the Surface Infrastructure Used to Move 2 MtCO₂/year from the Dakota Gasification Company to the Weyburn CO₂ Enhanced Oil Recovery Project: Version of July 1, 2009. Joint Global Change Research Institute. Pacific Northwest National Laboratory, College Park, MD.

Dooley, J., Dahowski, R., Davidson, C., 2007. Carbon Dioxide Capture and Storage: A Key to Cost-Effectively Addressing Climate Change, Fundamentals of the Global Oil & Gas Industry, World Petroleum Council Yearbook 2007. Petroleum Economist, London.

Dooley, J., Dahowski, R., Davidson, C., 2009a. Comparing Existing Pipeline Networks with the Potential Scale of Future U.S. CO₂ Pipeline Networks. Energy Procedia 1, 1595-1602.

Dooley, J., Dahowski, R., Davidson, C., 2009b. The potential for increased atmospheric CO₂ emissions and accelerated consumption of deep geologic CO₂ storage resources resulting from the large-scale

deployment of a CCS-enabled unconventional fossil fuels industry in the U.S. International Journal of Greenhouse Gas Control 3, 720-730.

Dooley, J., Davidson, C., Dahowski, R., Wise, M., Gupta, N., Kim, S., Malone, E., 2006. Carbon Dioxide Capture and Geologic Storage: A Key Component of a Global Energy Technology Strategy to Address Climate Change. Joint Global Change Research Institute, Pacific Northwest National Laboratory, College Park, MD, p. 67.

Dooley, J., Davidson, C., Wise, M., Dahowski, R., 2005. Accelerated adoption of carbon dioxide capture and storage Within the United States electric utility industry: The impact of stabilizing at 450 PPMV and 550 PPMV, in: Rubin, E.S., Keith, D.W., Gilboy, C.F., Wilson, M., Morris, T., Gale, J., Thambimuthu, K. (Eds.), Greenhouse Gas Control Technologies 7. Elsevier Science Ltd, Oxford, pp. 891-899.

Edmonds, J., Dooley, J., Kim, S., Friedman, S., Wise, M., 2007. Technology in an Integrated Assessment Model: The Potential Regional Deployment of Carbon Capture and Storage in the Context of Global CO₂ Stabilization, in: Michael Schlesinger, H.K., Joel Smith, Francisco de la Chesnaye, John M. Reilly, Tom Wilson and Charles Kolstad (Ed.), Human-induced Climate Change: An Interdisciplinary Assessment. Cambridge University Press, pp. 181-197.

EIA, 2009. Annual Energy Outlook 2010. Energy Information Agency, US Department of Energy, Washington, DC.

EIA, 2010. Annual Energy Outlook 2010 with Projections to 2035. U.S. Department of Energy, Energy Information Administration, Washington, DC, p. 221.

Fernando, H., Venezia, J., Rigdon, C., Verma, P., 2008. Capturing King Coal: Deploying Carbon Capture and Storage Systems in the U.S. at Scale. World Resources Institute and Goldman Sachs Center for Environmental Markets, Washington, DC.

Gozalpour, F., Ren, S., Tohidi, B., 2005. CO₂ EOR and Storage in Oil Reservoirs. Oil & Gas Science and Technology - Rev. IFP 60, 537-546.

ICF, 2009. Developing a Pipeline Infrastructure for CO₂ Capture and Storage: Issues and Challenges. Interstate Natural Gas Association of America Foundation, Washington, DC.

IEAGHG, 2005. IEAGHG Weyburn CO₂ Monitoring & Storage Project Summary Report 2000-2004, in: Wilson, M., Monea, M. (Eds.), 7th International Conference on Greenhouse Gas Control Technologies, Vancouver, CA.

IPCC, 2005. IPCC special report on carbon dioxide capture and storage, in: Metz, B., Davidson, O., de Coninck, H., Loos, M., Meyer, L. (Eds.). Cambridge University Press for the Intergovernmental Panel on Climate Change, Cambridge.

IPCC, 2007. Climate Change 2007: Mitigation. Contribution of Working Group III to the Fourth Assessment Report of the Intergovernmental Panel on Climate Change, in: Metz, B., Davidson, O.R., Bosch, P.R., Dave, R., Meyer, L.A. (Eds.). Cambridge University Press, Cambridge, United Kingdom and New York, NY, USA.

IRS, 2009. Internal Revenue Bulletin: 2009-44, November 2, 2009, Notice 2009-83, Credit for Carbon Dioxide Sequestration Under Section 45Q. Internal Revenue Service, Washington, DC.

Jaramillo, P., Griffin, W., McCoy, S., 2009. Life Cycle Inventory of CO₂ in an Enhanced Oil Recovery System. Environmental Science & Technology 43, 8027-8032.

Jarrell, P., Fox, C., Stein, M., Webb, S., 2002. Practical Aspects of CO₂ Flooding. Society of Petrolieum Engineers, Richardson, TX, p. 220.

Johnson, N., Ogden, J., 2010. Transporting CO₂: Independent Pipelines for Each Source or Organized Regional Networks?, 9th Annual Conference on Carbon Capture & Sequestration,, Pittsburgh, PA.

Kelliher, J., 2008. Crossing Boundaries with Electricity and CO₂ Transmission, EPRI 2008 SUMMER SEMINAR. EPRI.

Koottungal, L., 2010. Special Report: EOR/Heavy Oil Survey: 2010 Worldwide EOR Survey, Oil and Gas Journal.

Leach, A., Mason, C., van't Veld, K., 2009. Co-Optimization of Enhanced Oil Recovery and Carbon Sequestration. National Bureau of Economic Research.

Luckow, P., Wise, M.A., Dooley, J.J., Kim, S.H., 2010. Large-scale utilization of biomass energy and carbon dioxide capture and storage in the transport and electricity sectors under stringent CO2 concentration limit scenarios. International Journal of Greenhouse Gas Control In Press, Corrected Proof.

Mandelker, P., 1992. Tax Credit, Bills May Expand EOR Opportunities in U.S, Oil and Gas Journal.

Marston, P., Moore, P., 2008. From EOR to CCS: The Evolving Legal and Regulatory Framework For Carbon Capture And Storage. Energy Law Journal Vol. 29, 421-490.

Martin, F., 1992. Enhanced Oil Recovery for Independent Producers. Society of Petroleum Engineers.

McCollum, D., Ogden, J., 2006. Techno-Economic Models for Carbon Dioxide Compression, Transport, and Storage & Correlations for Estimating Carbon Dioxide Density and Viscosity. Institute of Transportation Studies, University of California, Davis, Davis, CA.

Meyer, J., 2007. Summary of Carbon Dioxide Enhanced Oil Recovery (CO₂-EOR) Injection Well Technology. American Petroleum Institute, Washington, DC.

Michael, K., Golab, A., Shulakova, V., Ennis-King, J., Allinson, G., Sharma, S., Aiken, T., 2010. Geological storage of CO₂ in saline aquifers--A review of the experience from existing storage operations. International Journal of Greenhouse Gas Control 4, 659-667.

MIT, 2007. The Future of Coal in a Carbon Constrained World. Massachusetts Institute of Technology.

Moritis, G., 2010. Special Report: EOR/Heavy Oil Survey: CO₂ miscible, steam, dominate enhanced oil recovery processes, Oil and Gas Journal.

NETL, 2007. Carbon Sequestration Atlas, 2007. National Energy Technology Laboratory.

Norman, C., 1994. CO₂ for EOR is Plentiful but Tied to the Oil Price. Oil Gas J. 92, 44.

OTA, 1978. Enhanced Oil Recovery Potential in the United States. United States Congress' Office of Technology Assessment, Washington, DC.

Smil, V., 2008. Long-range energy forecasts are no more than fairy tales. Nature 453, 154-154.

Smith, C., 2009. Special Report: Pipeline profits, capacity expansion plans grow despite increased costs, Oil and Gas Journal.

SSEB, 2006. America's Energy Security: Building a Bridge to Energy Independence and to a Sustainable Energy Future. Southern States Energy Board.

Steelman, J., Tonachel, L., 2010. Reducing Imported Oil with Comprehensive Climate and Energy Legislation. Natural Resources Defense Council, Washington, DC.

Takahashi, T., Ohsumi, T., Nakayama, K., Koide, K., Miida, H., 2009. Estimation of CO₂ Aquifer Storage Potential in Japan. Energy Procedia 1, 2631-2638.

US Climate Change Science Program, 2007. Scenarios of Greenhouse Gas Emissions and Atmospheric Concentrations. SAP 2.1a.

USEPA, 2008. Federal Requirements Under the Underground Injection Control (UIC) Program for Carbon Dioxide (CO₂) Geologic Sequestration (GS) Wells, Proposed Rule 40 CFR Parts 144 and 146 United States Environmental Protection Agency, Washington, DC.

USEPA, 2010. Mandatory Reporting of Greenhouse Gases: Injection and Geologic Sequestration of Carbon Dioxide; Proposed Rule, 40 CFR Part 98. United States Environmental Protection Agency, Washington, DC, pp. 18576-18606.

USGS, 1996. Digital Map Data, Text and Graphical Images in Support of the 1995 National Assessment of United States Oil and Gas Resources. United States Geological Survey, Denver, Colorado.

Wigley, T., Richels, R., Edmonds, J., 1996. Economic and environmental choices in the stabilization of atmospheric CO2 concentrations. Nature 379, 240-243.

Wise, M., Dooley, J., Dahowski, R., Davidson, C., 2007. Modeling the impacts of climate policy on the deployment of carbon dioxide capture and geologic storage across electric power regions in the United States. International Journal of Greenhouse Gas Control 1, 261-270.

Wise, M., Kyle, G., Dooley, J., Kim, S., 2010a. The impact of electric passenger transport technology under an economy-wide climate policy in the United States: Carbon dioxide emissions, coal use, and carbon dioxide capture and storage. International Journal of Greenhouse Gas Control 4, 301-308.

Wise, M., Kyle, G.P., Dooley, J.J., Kim, S.H., 2010b. The impact of electric passenger transport technology under an economy-wide climate policy in the United States: Carbon dioxide emissions, coal use, and carbon dioxide capture and storage. International Journal of Greenhouse Gas Control 4, 301-308.